NSG Software Development

Preliminary Design Presentation

December 5, 2005

Welcome

Ms. Jami Cotler & Cotler & Cotler Dr. Scott Hunter

NSG Software Development

- ~Matthew Warner Team Leader
- ~Kristen Dobreski Librarian
- ~Justin Spegele Webmaster
- ~Daniel Lomanto Software Developer

Preliminary Design December 5, 2005

- ~Presented By:
 - ~Matthew Warner
 - ~Daniel Lomanto
 - ~Justin Spegele

Agenda

- ~Introduction, Recap, and Functional Requirements by Matthew Warner
- ~Use Cases and Development & Production Environments by Daniel Lomanto
- DFD's and Prototypes by Justin Spegele
- Conclusion by Matthew Warner

Recap

- First we found out the overall goal of this software was.
- We had weekly meetings to determine the roles and characteristics of each person who will use the software.
- Discussed how the Course Coordinator, Lecturers, and students would like to be able to perform their appropriate tasks.
- Created basic prototypes of how the software will look.

Functional Requirements

- This software will serve four parties:
 - **∼**Course Coordinator
 - ~Lab Instructor
 - ~Lecture Instructor
 - ~Student

Course Coordinator

- ~Have a given username and password.
- Access to every lab that has been submitted and/or graded.
- ~Add/edit accounts for all types of users.

Course Coordinator Cont'd

- ~Upload Grading Key
- Change their password.
- ~Reset passwords for all accounts.
- Login with assigned username and password.

Lab Instructor

- ∼Grade labs for appropriate sections.
- Change Password.
- May view labs that have been submitted and/or graded.
- May change any answers that were marked as incorrect
- Login with assigned username and password.

Lecture Instructor

- ~View Grades.
- The Lab Instructor will be able to make any corrections they see fit in lab grades due to multiple correct answers for questions.
- ~Change Password.
- Login with assigned username and password.

Student

- ∼ Login with assigned username and password.
- The Student may submit a lab that may be due.
- ∼ Change their password.
- ~ Check grades.
- ∼ Submit labs.

Use Cases

Course Coordinator

- ∼ The Course Coordinator will upload the grading key for each excel lab.
- ∼ The Course Coordinator may view lab summaries of all students enrolled in a lab section.
- ∼ The Course Coordinator may add/edit new Student accounts to the system.

Course Coordinator Cont'd

- ∼ The Course Coordinator may also add Instructor accounts to the system.
- ~ The Course Coordinator may also change their password.

Lab Instructor

- The Lab Instructor will be given a username and password to log on to the system.
- The Lab Instructor will be responsible for grading all of the submitted labs for their appropriate sections.
- ~ The Lab Instructor will be able to view the grade summaries of each student in their lab section.

Lab Instructor Cont'd

- The Lab Instructor will be able to make any corrections they see fit in lab grades due to multiple correct answers for questions.
- The Lab Instructor may also change their password.

Lecture Instructor

- The Lecture Instructor will be given a username and password to log on to the system.
- ~ The Lecture Instructor will be able to view the grades of their students either by section or all at once.
- ~ The Lecture Instructor may also change their password.

Student

- Each Student will have a username and password so they may login to the system.
- The Student may submit a lab that may be due.
- ~ The Student may change their password.
- ∼ The Student may check the grades of all labs that have been graded by Lab Instructor.

Development and Production Environments

- ~Development Environments:
 - Server: Apache 2.0.46 or better
 - ∼Web Language: PHP 4.3.11 or better
 - ∼Database Language: MySQL 4.1.14 or better

Development and Production Environments

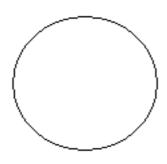
- ~Production Environments:
 - Minimum 10 mb disk space
 - ∼Mac OS X
 - ~Windows XP, Windows 2000
 - ~Redhat Enterprise Linux ES 3
 - kernel version 2.4.21-4.El

DFD

DFD Key



Data Flow

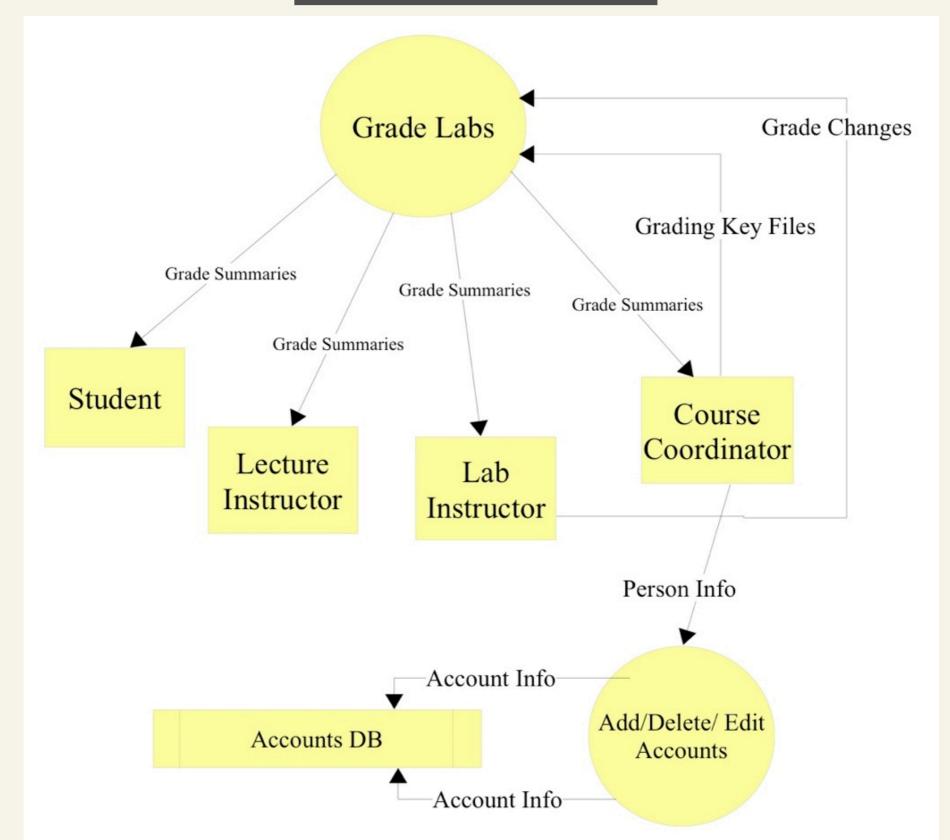


A Transformation or Transaction



Source or Sink

Level 0





Home Page



Please login below:

Username:

Password:

Submit Reset

Or register register a new account: Students | Lecture Instructors | Lab Instructors

Course Coordinator - New Student

XLS Grade Beta 1.0

My Account

Tools

Welcome to XLS Grade

Account/Site News

Create a new Student Account

Fill in each of the following fields.

XLS Password (Whats this?)
First Name

Middlie Initial (not required)

Last Name

SID

E-mail

Birthdate mm/dd/yyyy

Lab Section

Select One 💌

Lecture Session

Select One 💌

Course Coordinator - New Instructor

XLS Grade Beta 1.0

My Account

Tools

Welcome to XLS Grade

Account/Site News

Create a new Instructor Account

Fill in each of the following fields.

XLS Password (Whats this?)

First Name

Last Name

ID

E-mail

Birthdate

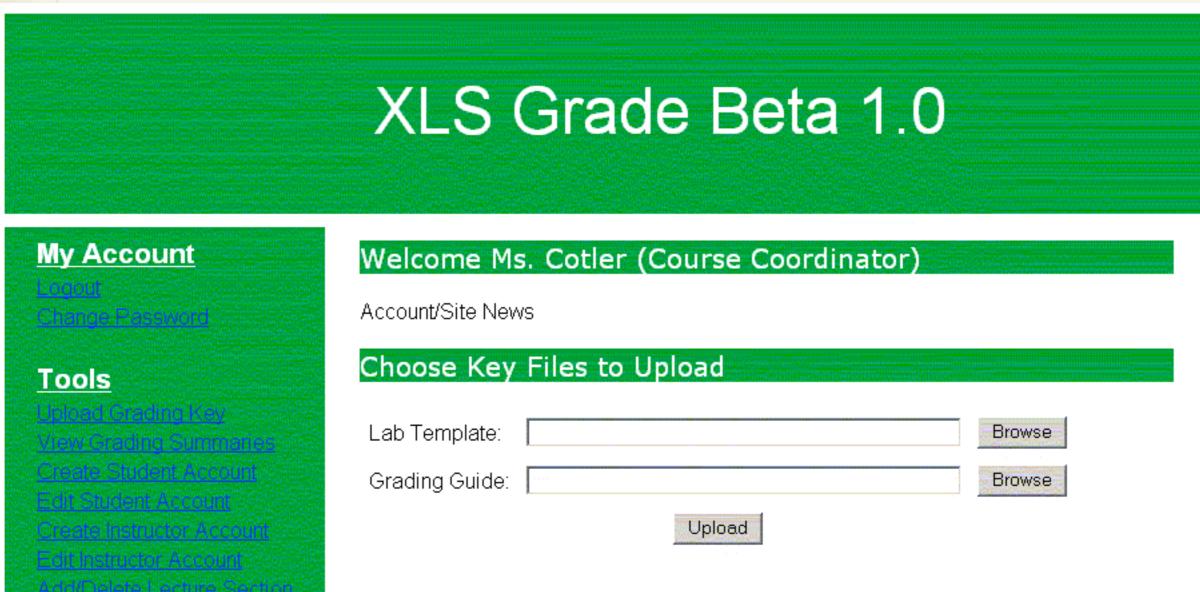
Lecture Session

mm/dd/yyyy

Select One 💌

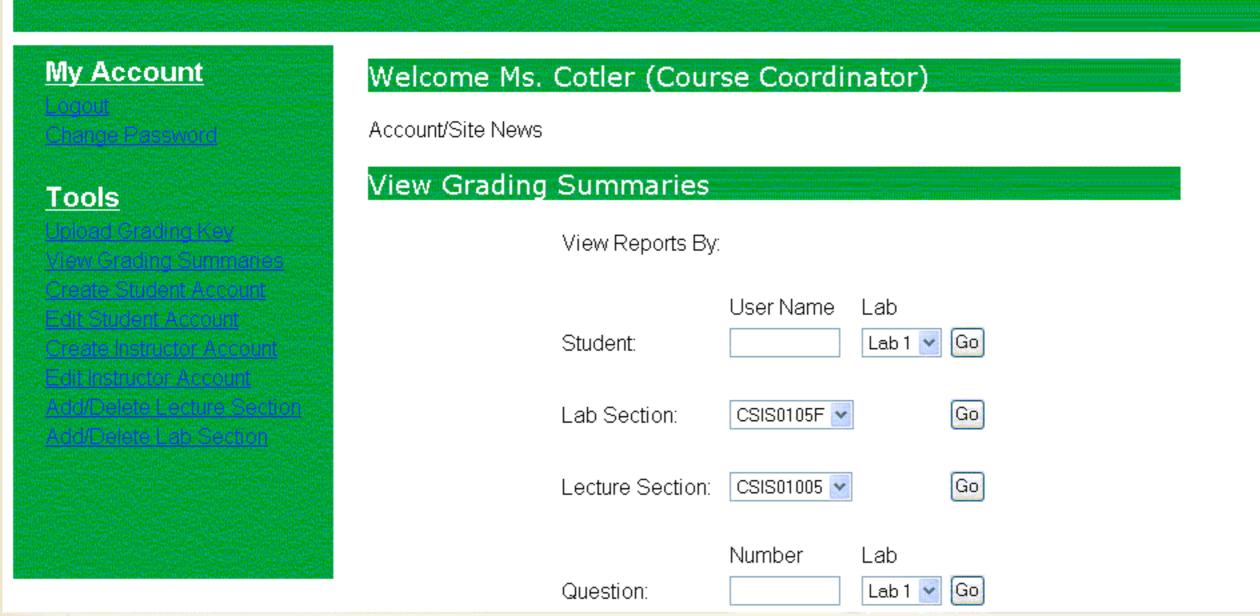
Register

Course Coordinator - Upload Key



Course Coordinator - View Summaries

XLS Grade Beta 1.0



Course Coordinator - Edit Student

XLS Grade Beta 1.0

My Account

Tools

Welcome to XLS Grade

Account/Site News

Edit Student Account

Info for John Q. Smith

First Name

John

Middlie Initial (not required) Q

Last Name

Smith

SID

901555555

E-mail

jq01smit@siena.edu

Birthdate

01/01/1985

Lab Section

CSIS01005 🔀

Lecture Session

CSIS0105F

Save Changes

Course Coordinator - Edit Instructor

XLS Grade Beta 1.0

My Account

Tools

Welcome to XLS Grade

Account/Site News

Edit Instructor Account

Info for Dr. Hunter

First Name

Scott

Last Name

Hunter

SID

01

E-mail

shunter@siena.edi

Lab Section

CSIS01005 💌

Lecture Session none 💌

Save Changes

Course Coordinator - Edit Lecture

XLS Grade Beta 1.0

My Account Tools

Welcome Ms. Cotler (Course Coordinator)

Account/Site News

Add a Lecture Section

CSIS01005 💌	Delete Section
	OR
Section:	
Instructor:	Jami Cotler 🔻
Ad	ld Section

Course Coordinator - Edit Lab Section

XLS Grade Beta 1.0

My Account **Tools**

Welcome Ms. Cotler (Course Coordinator)

Account/Site News

Add a Lab Section

CSIS0105F	Delete Section
	OR
Section:	
Instructor:	Scott Hunter 💌
Ad	d Section

Lab Instructor - View Grades

XLS Grade Beta 1.0

My Account

Tools

Welcome Dr. Hunter (Lab Instructor)

Account/Site News

View Grades

Name	Lab 1	Lab 2	Lab 3	Lab 4	Lab 5	Midterm	Average
Student 1	<u>85%</u>	88%	<u>85%</u>	<u>98%</u>	92%	<u>88%</u>	89.33%
Student 2	<u>85%</u>	<u>75%</u>	80%	82%	<u>78%</u>	<u>76%</u>	79.33%
Student 3	<u>95%</u>	<u>98%</u>	100%	<u>100%</u>	92%	<u>96%</u>	96.83%
Student 4	<u>91%</u>	94%	94%	<u>98%</u>	<u>96%</u>	<u>100%</u>	95.50%
Student 5	82%	<u>87%</u>	90%	<u>89%</u>	94%	<u>89%</u>	88.5%

Lab Instructor - Student Search

XLS Grade Beta 1.0

My Account

Tools

Welcome Dr. Hunter (Lab Instructor)

Account/Site News

Student Search

Search by Last Name:

Search by User Name:

Search

Lab Instructor - View Student

XLS Grade Beta 1.0

My Account

Tools

Welcome Dr. Hunter (Lab Instructor)

Account/Site News

Student Search

John Q. Smith jq01smit@siena.edu

Lecture: CSIS01005 Lab: CSIS0105F

Name	Lab 1	Lab 2	Lab 3	Lab 4	Lab 5	Midterm	Average
Student 1	<u>85%</u>	<u>88%</u>	<u>85%</u>	<u>98%</u>	92%	<u>88%</u>	89.33%

Student - Upload

XLS Grade Beta 1.0

My Account

Tools

Welcome John Doe (Student)

Account/Site News

Upload Lab Files - Lab 1

File 1:

File 2:

File 3:

Upload

browse

browse

browse

Student - View Grades

XLS Grade Beta 1.0

My Account

Tools

Welcome John Q. Smith (Student)

Account/Site News

Your Grades

Lecture: CSIS01005 Lab: CSIS0105F

Name	Lab 1	Lab 2	Lab 3	Lab 4	Lab 5	Midterm	Average
Student 1	<u>85%</u>	88%	<u>85%</u>	98%	92%	<u>88%</u>	89.33%

Student - Change Password

XLS Grade Beta 1.0

My Account

Tools

Welcome John Q. Smith (Student)

Account/Site News

Change Password

Enter your old password:

Enter your new password:

Confirm your new password:

Change Password

Unit Test

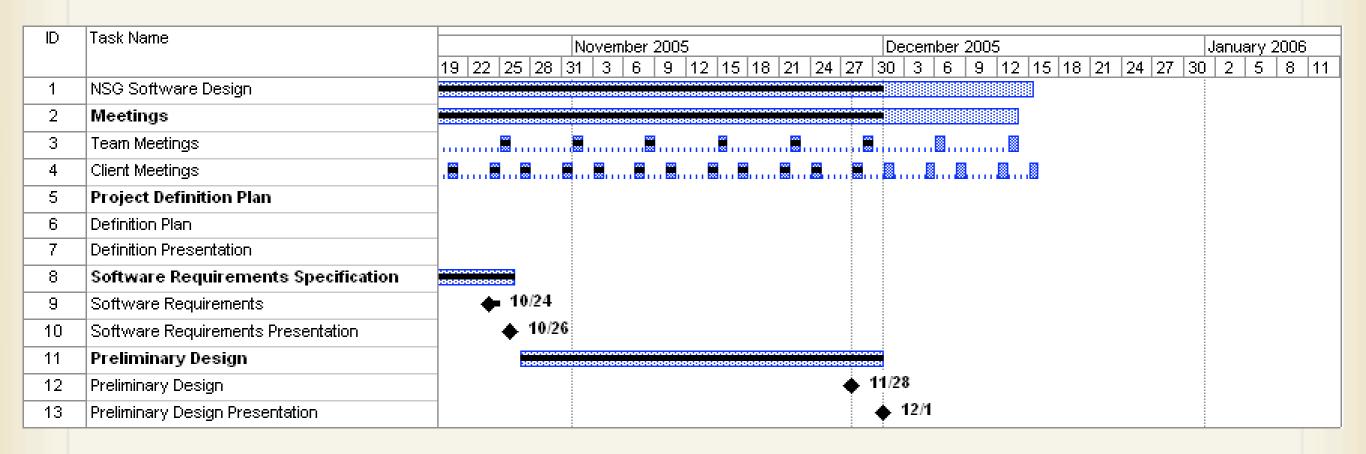
Excel Grading Proje	Project Preliminary Design					Unit Test
<u>ID</u> 1.#	Beginning State	After State	Input Value	Software Process	Comments	Pass/Fail
1	User enters user- name and pass- word.	User sees main page of classes that they are re- sponsible for	User clicks on the Login button on the main page.	The Lecture In- structors username and password are sent to a database and are pulled back to see what privileges will be given.		
2	Main Page for Lecture Instructor.	Views a list of stu- dent names so grades can be viewed.	Click on a section of class that they are teaching.	Viewable classes will be checked against database to make sure appro- priate class sec- tions are shown.		
3	List of Student names that may each be clicked on.	The Lecture In- structor may see all the past grades for each lab that has been submitted and graded so far.	list of the class.	A students records are pulled from the database for the Lecture Instructor.		
4	From Anywhere within the site, af- ter login.	A page with fields giving the Lecture Instructor an option to change the password to the account to what- ever they please.				

Parser

Pi n	inidterm in the second of the						
	Α	В	С				
1	Spring 2004 Semester Gra	ades					
3							
3							
4							
5	Number of Credits:						
6							
7	Exams:						
8		Raw Grade	Grade				
9	Exam 1	78					
10	Exam 2	83					
11	Final Exam	88					
12		Total Poi	nts Possible				
13							
14	Projects:						
15		Grade	Weight				
16	Assignment #1	100	1%				
17	Assignment #2	85	4%				
18	Assignment #3	85	3%				
19	Assignment #4	90	4%				
20	Assignment #5	92	8%				
21	Total	Points Possible	20%				
22							
23	Effort/Participation:	90	5%				

http://www.ccmods.net/test/parser.php?cell=C21

Gantt Chart



What's Next?

~Detailed Design

February 15, 2006

Acceptance Test

April 25, 2006

AcademicCelebration

May 5, 2006

~Last Class

May 2, 2006

Any Questions?

Thank You!