

Fredrick Norton Associated Technologies TM

Agenda

Interface Modifications

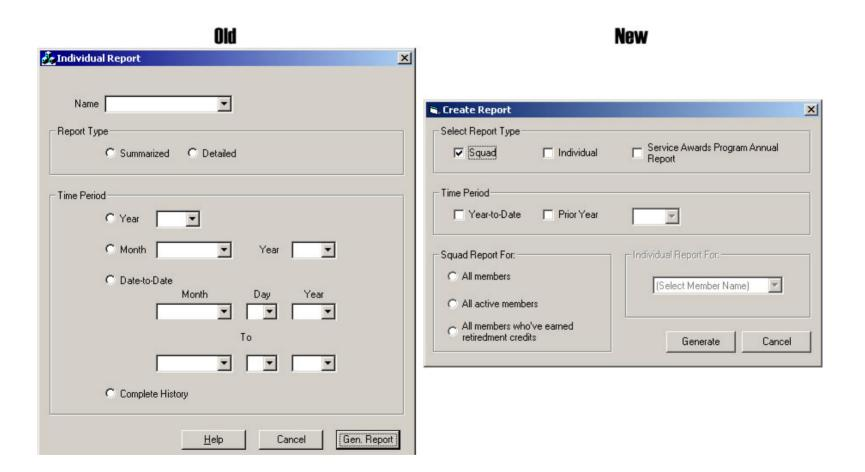
Schema

E/R Diagrams

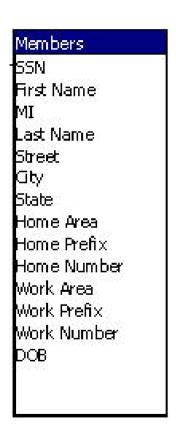
Testing Plan

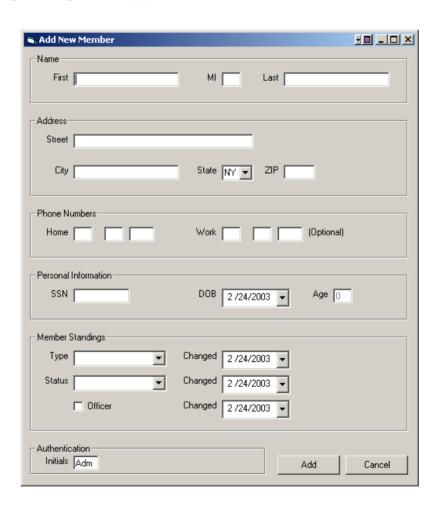
Gantt Chart

Interface Modifications

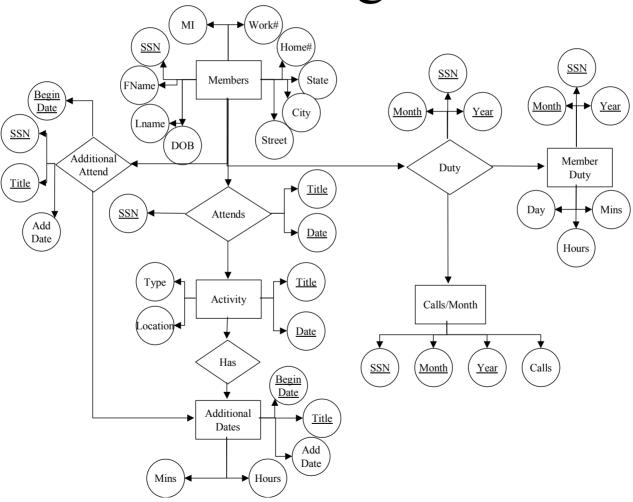


Schema





E/R Diagram



Testing Plan

Archiving

Procedure	Measure	Pass/Fail (Rec. Number)				
1. Log-in.						
2. From the main menu, select Archive	Archiving Menu appears.	P F				
3. Click Browse and select a non-write CD-ROM drive and click OK	Error is reported	P F				
4. Highlight C:\ and click OK	Confirmation should be sent, and archiving should take place	P F				

Viewing Member

Procedure	Measure	Pass/Fail (Rec. Number)				
1. Log-in						
2. From the main menu, select Members.	Members Menu appears.	P	F			
3. Select View from the Members Menu.	A list of all the members appears	P	F			
4. Select a member's name from the list and click 'OK.'	The member's information is displayed.	P	F			
5. Verify that the information displayed is what is entered in the database.	All information in the database matches the displayed information.	P	F			

Gantt Chart

ID	Took Mouse	Start	Finish	Duration	Jan 2003	Feb 2003				T	Mar 2003					Apr 2003			
	Task Name				1/19 1/20	2/2	2	V9 2/1	6 2	/23	3/2	3/9	3/16	3/23	3/30	4/6	4/13	4/20	4/27
1	Documentation Prologue	1/28/2003	2/3/2003	5d															
2	Physical Data Structures	1/27/2003	2/7/2003	10d			Ь												
3	Sub Program Interface Specs	2/10/2003	2/25/2003	12d		Ļ	⊢		Ę	Ь									
4	Pseudo code	2/26/2003	3/3/2003	4d					Ļ										
5	Test Plan	2/3/2003	3/13/2003	29d															
6	Packaging Specs	2/20/2003	2/25/2003	4d						Ь									
7	Detailed Design Document	2/27/2003	2/27/2003	1d					ι,	-	$\overline{}$								
8	Detailed Design Presentation	3/10/2003	3/10/2003	1d							Ι,	<u> </u>							
9	Acceptance Test	3/17/2003	4/23/2003	28d								Ι,	-						
10	Acceptance Test Document	4/24/2003	4/24/2003	1d														H)
11	Acceptance Test Presentation	4/28/2003	4/28/2003	1d														Ļ	H

Summary & Questions