# SAP Detailed Design

# Requested by:

Dr Timoth C. Lederman



Fredrick Norton Associated Technologies TM

# Members:

Bryan Flynn -Team Leader Systems Administrator Donato Lalla -

Courtney Murphy - Librarian Joseph Panza - Senior Sc Senior Software Consultant

Michael St. John -Webmaster

# Date of Submission:

2/28/03

# **Table of Contents**

Project Overview		3
External Design Specifications		
i.	User displays and report formats	4
ii.	User command summary	12
iii.	Detailed data flow diagrams	14
iv.	Logical data dictionary	22
v.	File and data cross-reference	88
Architectural Design Specification		
i.	Structure diagrams	125
ii.	Parameter specifications	133
iii.	Logical data Structures	134
iv.	Functional descriptions	135
Test Requirements		
i.	Requirements inventory	136
ii.	Design inventory	137
iii.	Testing plan	137
Detailed Design Specification		
i.	Subprogram interface specifications and pseudo-code for each routine	147
ii.	Documentation prologue for each routine	153
iii.	Physical data structures and data file specifications	155
iv.	Packaging specifications	156
Glossary		157

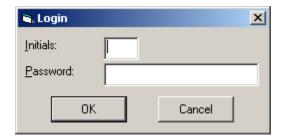
2

# **Project Overview**

The SAP (Service Award Program) will be a software package that works in conjunction with a Microsoft Access database. This package will allow for information to be easily accessible, data entry to be performed more efficiently, and making point calculations an automated task provided by the system. This system is being developed in cooperation with our client, Dr. Timoth Lederman, on behalf of the Castleton Volunteer Ambulance Service. Operators of the SAP system will interface with menus, forms, and reports. All of these attributes of the system will be developed through the use of Microsoft Visual Basic 6.0, and Microsoft Access. To summarize, this system will make the management of data much easier then was ever possible before, along with creating a product that will be timely and efficient.

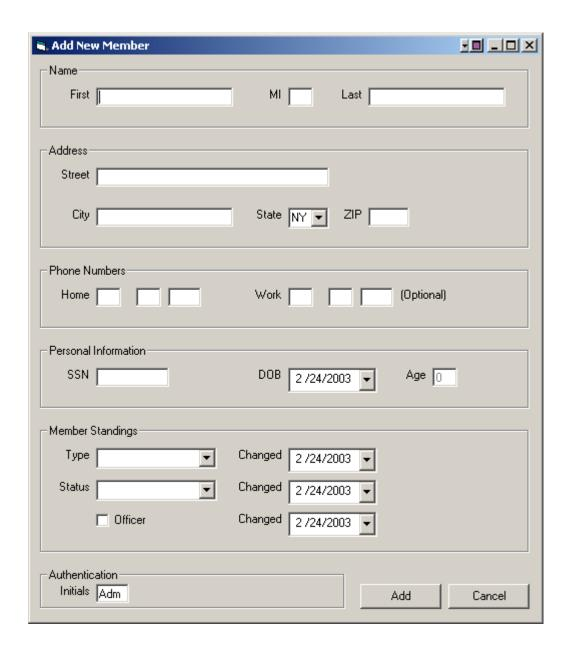
# **Section 1: External Design Specifications**

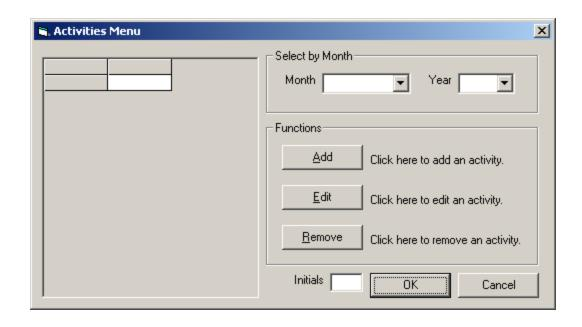
# **User Displays and Report Formats**

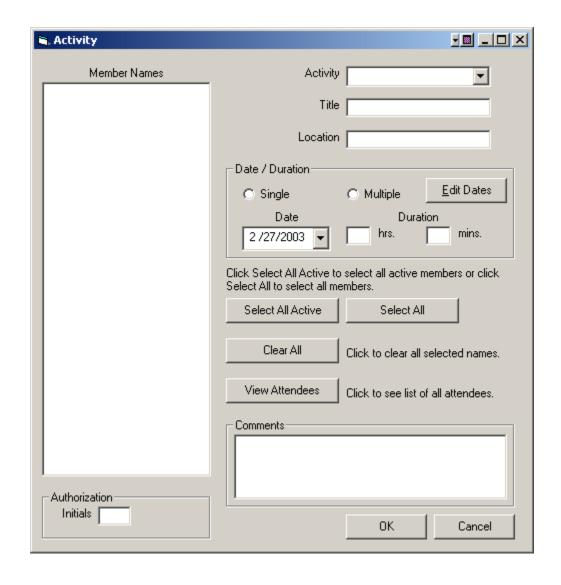


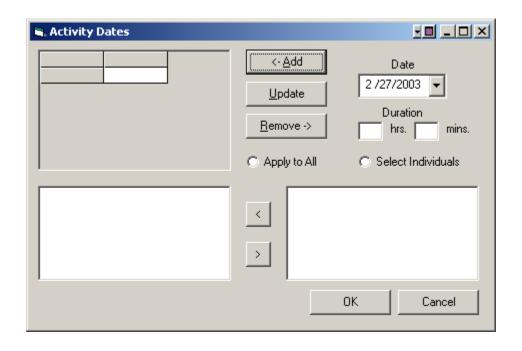


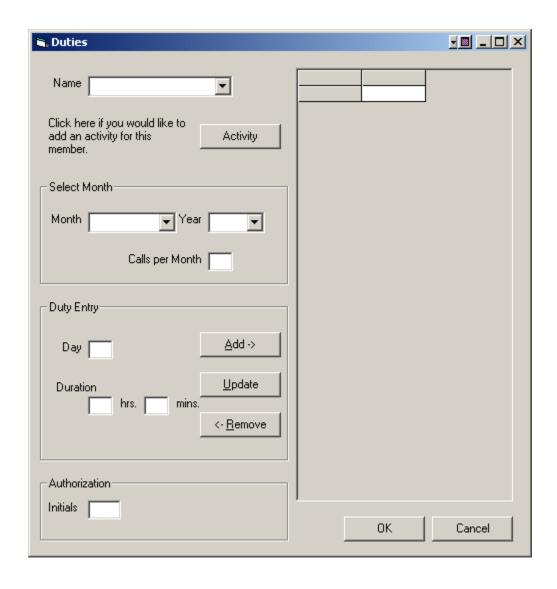


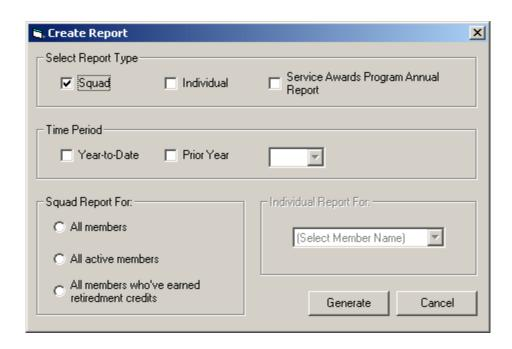














## **User Command Summary**

## Log In

The user may enter in their initials along with the system password and then click Ok. They will then enter the main menu. If the user opts to click the Cancel button, the program will then close.

### **Main Screen**

The user is prompted with several options. If the Members button is clicked the user will be brought to the Member profile sub-menu. If the user clicks on the Activities button, it will bring them to the Activities Menu. If they click on Duties, it will bring them to the Duty Form. By clicking on Reports, the Report Form will be displayed. If they click on Archiving, it brings the user to the Archiving screen. The majority of the main screen will be occupied by the generated reports.

#### Members

The user can choose to Add, Remove, Edit, or View a member's information. If they click on Add, the user is brought to the add member form. If they click Remove, they are brought to the Remove Member screen, and if the user clicks on Edit, they will be taken to the Edit User form. The member's profile can be viewed by clicking on the View button. The user may also choose to return to the Main menu by clicking on Main.

## **Activity Menu**

If the activity the user wishes to enter information about is not shown in the column displayed on the left of the screen, which is searchable by month, they can then choose to Add a new Activity by clicking Add. A new activity form will be displayed.

If the activity is displayed in the column, the user can edit the activity information by selecting the activity and then clicking Edit. The user will be taken to an Existing Activity Form.

If the user wants to remove an activity from the database, they can select the activity and then click remove. After the user is done making changes, they will click Ok and return to the Main Menu. The user can choose to return to the Main Menu at any time by clicking Cancel.

#### **New Activity Form**

The user enters in the activity type, title and location. Then selects whether the activity took place over one day or over several. If the user selects a single date, they will then enter in that date. If they select multiple, they will then select edit dates and enter in the dates the activity took place. The user also has the option of applying the additional dates to all attending members, or individual ones. After the dates are entered in both instances, the user will then select the member names for the entire activity. The user also has the option of selecting single users by clicking on each individual name, by selecting all members and selecting all active members by clicking on their respective buttons. There is also the option of clearing all names that have been selected by clicking Clear All. The user may also view the names that have been selected by clicking on View Attendees. The user then enters their initials, and when all information has been entered.

clicks OK. The user will then be taken back to the Activity Menu. At any point, the user can return to the Activity Menu by clicking Cancel.

## **Existing Activity Form**

The user can edit any information pertaining to a specific activity on this form. All steps in the New Activity Form apply to this form as well. At any point, the user can return to the Activity Menu by clicking Cancel.

#### **Duties**

The user enters in all Duty Data and then clicks add. The added duty information will be displayed to the user. The user can then enter in more duty data until they have entered all the duty for the member. To commit the data to the database, the user will click Update and the database will be updated. The user is sent a verification message and will then return to the duty form. The user can remove any duty data by selecting the duty in the display screen and then clicking Remove. The user will be giving a remove verification and then go back to Duty Data. If the user wants to enter in a full activity, they can enter the date in and then select Activity and the user will be taken to the New Activity form.

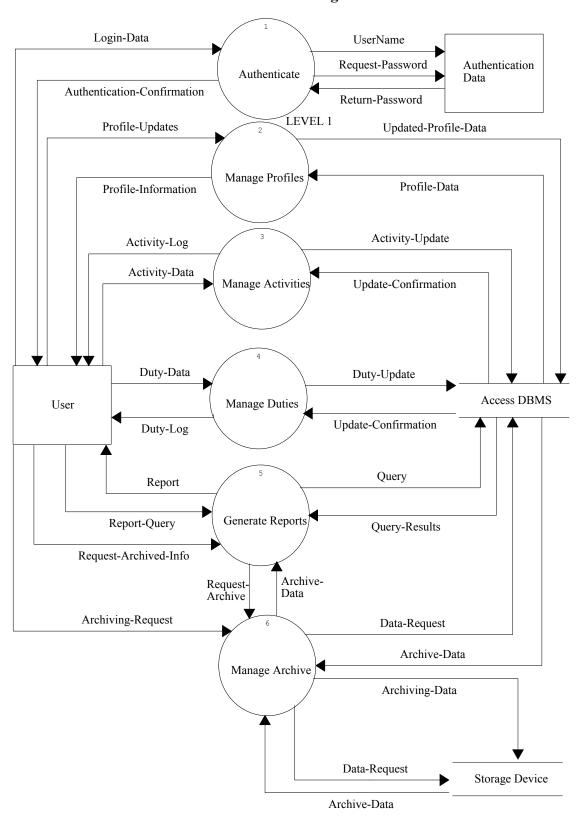
# Reports

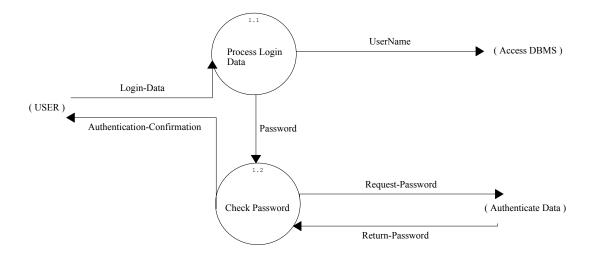
The user can request several reports. They can request an Individual Report, a Squad Report or a Service Awards Program Annual Report. To view an Individual Report, the user will click on Individual box, select the year that they want the report for, and the member the report is for, then click Generate to create and view the report. If the user would like to request a Squad Report, they will click on the Squad box, select the year they want the report for, type of squad report they which to view, and click Generate to create and view the report. If the user would like a Service Awards Program Annual Report, they would click on the Service Awards Program Annual Report box, select the year of the report they wish to view, and again click Generate to create and view the report.

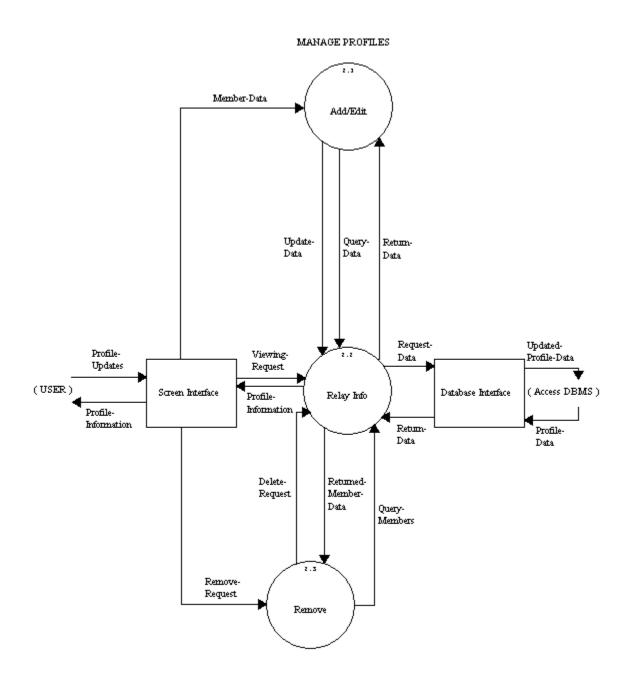
#### Archiving

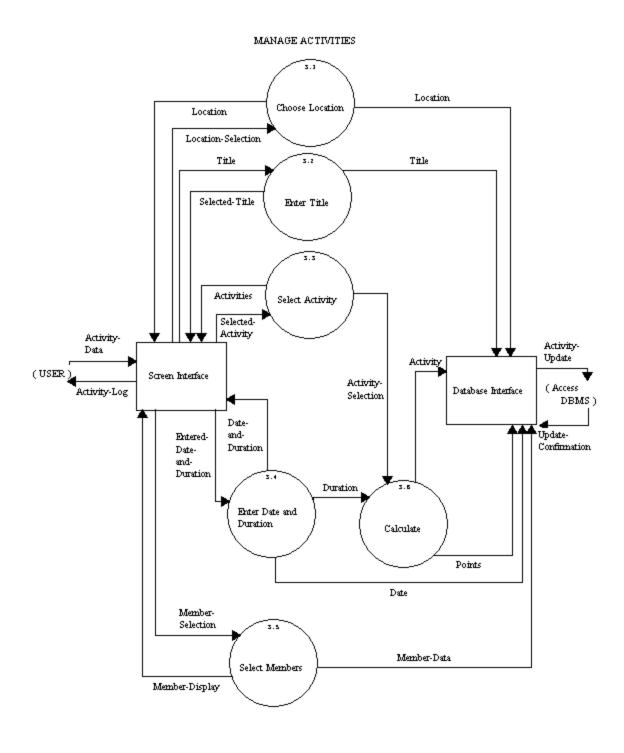
The user will be prompted to select the device where they want to store the database. The database will be stored as a Microsoft Access Database with an \*.mdb extension. They will click Ok, and receive a verification message when the storage is completed or an error message if there is a problem with storing the data.

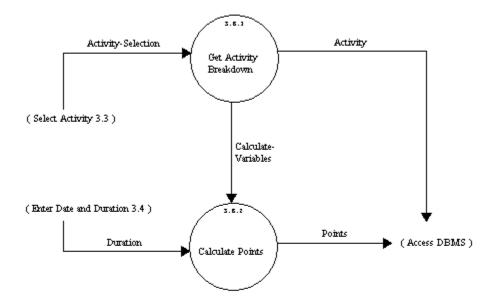
# **Detailed Data Flow Diagrams**

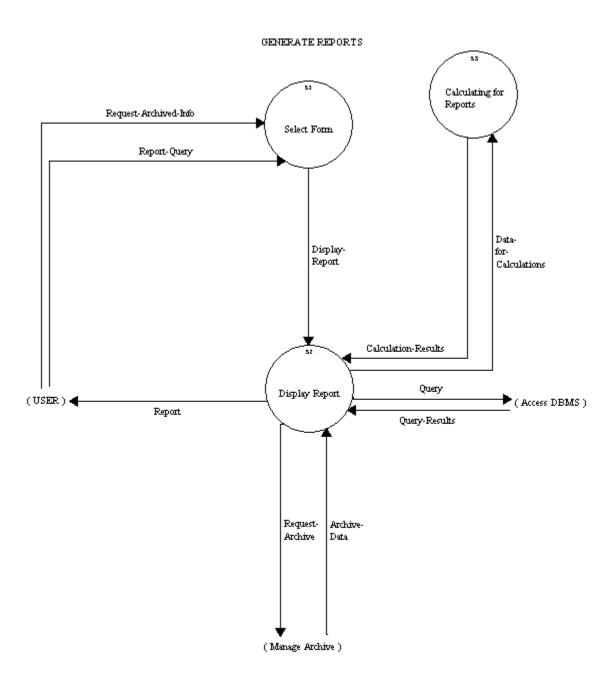


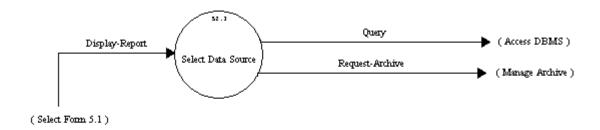


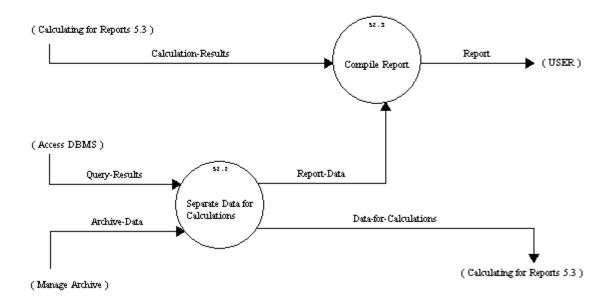


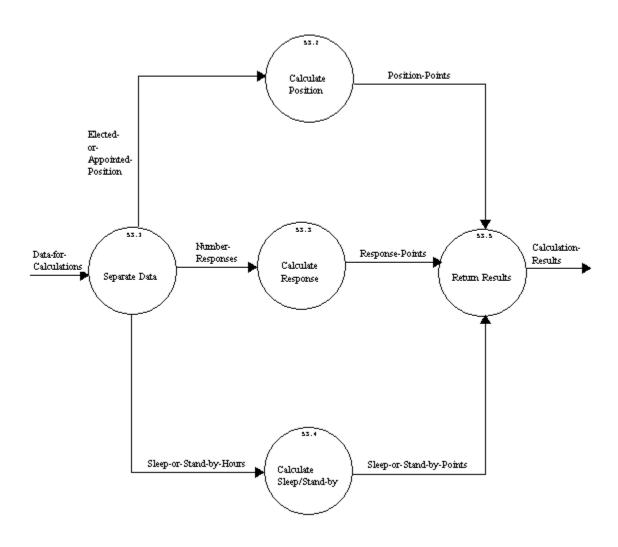












# **Logical Data Dictionary**

#### LEVEL 1

```
Source/Sink
Authentication Data
   Description:
     A file holding the information that allows users to access the system.
  Location:
     level 1 (0)
      Input Flows:
         Request-Password
         Initials
      Output Flows:
         Return-Password
   Date Last Altered: 11/24/2002 Date Created: 11/24/2002
   ______
User
                        Source/Sink
  Description:
     The person logged in and operating the software.
  Location:
     level 1 (0)
      Input Flows:
        Duty-Log
         Activity-Log
         Report
         Authentication-Confirmation
        Profile-Information
         Authentication-Confirmation
      Output Flows:
         Activity-DAta
         Request-Archived-Info
         Archiving-Request
         Login-Data
         Profile-Updates
         Duty-Data
         Login-Data
         Profile-Updates
         Request-Archived-Info
  Date Last Altered: 11/24/2002 Date Created: 11/24/2002
                             File
Access DBMS
  Description:
     The Microsoft Access Database in which all Member/Activity/Duty data
     be stored.
  Composition:
```

will

```
Activity-Update
     Archive-Data
     Data-Request
     Profile-Data
     Ouerv
     Query-Results
     Update-Confirmation
     Updated-Profile-Data
  Location:
     level 1 (0)
       Input Flows:
         Duty-Update
         Activity-Update
         Query
         Data-Requst
         Updated-Profile-Data
         Initials
         Updated-Profile-Data
         Data-Request
       Output Flows:
         Update-Confirmation
         Archive-Data
         Profile-Data
         Update-Confirmation
         Profile-Data
         Query-Results
         Archive-Data
   Date Last Altered: 11/24/2002 Date Created: 11/24/2002
Storage Device
                              File
  Description:
     Anything that data will be archived to, such as disk, cd or hard drive, etc.
  Location:
     level 1 (0)
       Input Flows:
         Data-Request
         Archiving-Data
         Data-Request
       Output Flows:
         Archive-Data
         Archive-Data
  Date Last Altered: 11/24/2002 Date Created: 11/24/2002
Authenticate
                             Process
  Description:
     Secures the system from entry from unwanted users.
```

```
Process #: 1
   Process Description:
     Takes the user entered log in data and sends the password on to be
     verified and sends the user's initials to the database. A confirmation is
     then sent back to the user.
   Location:
     level 1 (0)
       Input Flows:
         Return-Password
         Login-Data
       Output Flows:
         Request-Password
         Authentication-Confirmation
         Initials
   Date Last Altered:11/24/2002 Date Created:11/24/2002
Generate Reports
                               Process
   Description:
     Allows the user to choose from five different query types from the
     database, this includes current information and archived data.
   Process #: 5
   Process Description:
     Takes in a query or archive request from the user and returns the report
     from the database or storage device.
   Notes:
     The five types of queries are: annual report, individual summary,
     individual detailed, squad summary and squad detailed.
   Location:
     level 1 (0)
       Input Flows:
         Report-Query
         Archive-Data
         Report-Query
         Query-Results
       Output Flows:
         Request-Archive
         Query
         Report
   Date Last Altered: 11/24/2002 Date Created: 11/24/2002
Manage Activities
                                Process
   Description:
     Stores activity information in the database.
   Process #: 3
   Process Description:
     Takes the activities information as inputed by the user and stores them
```

```
into the database.
   Location:
     level 1 (0)
       Input Flows:
         Activity-DAta
         Update-Confirmation
       Output Flows:
         Activity-Log
         Activity-Update
   Date Last Altered: 11/24/2002 Date Created: 11/24/2002
Manage Archive
                                Process
   Description:
     Archives data from database to a specific storage device.
   Process #: 6
   Process Description:
     Retrieves the requested data from the database as specified by the user
     and stores to a storage device.
   Location:
     level 1 (0)
       Input Flows:
         Archiving-Request
         Request-Archive
         Archive-Data
         Archive-Data
       Output Flows:
         Data-Requst
         Archiving-Data
         Data-Request
   Date Last Altered: 11/24/2002 Date Created: 11/24/2002
Manage Duties
                               Process
   Description:
     Stores Duty information entered by the user in the database.
   Process #: 4
   Process Description:
     Takes the Duty information as inputed by the user and stores them
     into the database.
   Location:
     level 1 (0)
       Input Flows:
         Update-Confirmation
         Duty-Data
       Output Flows:
         Duty-Log
         Duty-Update
```

```
Date Last Altered: 11/24/2002 Date Created: 11/24/2002
Manage Profiles
                             Process
  Description:
     Allows the addition, editing, deletion and viewing of member profiles.
  Process #: 2
  Process Description:
     Any changes the user may need to make are modified in the database.
  Location:
     level 1 (0)
      Input Flows:
         Profile-Updates
         Profile-Data
      Output Flows:
         Profile-Information
         Updated-Profile-Data
  Date Last Altered:11/24/2002 Date Created:11/24/2002
  _____
Activity-DAta
                            Data Flow
  Description:
     All the activity data inputted by the user.
  Location:
    level 1 (0)
      Source: User (Source/Sink)
      Dest: Manage Activities (Process)
     Manage Activities (3)
      Source:*** Not on Diagram ***
      Dest: Screen Interface (Source/Sink)
  Date Last Altered: 11/24/2002 Date Created: 11/24/2002
Activity-Log
                           Data Flow
  Description:
     The activity information which needs to be displayed to the user.
  Location:
    level 1 (0)
      Source: Manage Activities (Process)
      Dest: User (Source/Sink)
     Manage Activities (3)
      Source: Screen Interface (Source/Sink)
      Dest: *** Not on Diagram ***
  Date Last Altered: 11/24/2002 Date Created: 11/24/2002
Activity-Update
                            Data Flow
  Description:
     The new activity information to be sent to the database to update it.
  Location:
```

```
level 1 (0)
      Source: Manage Activities (Process)
      Dest: Access DBMS (File)
    Manage Activities (3)
      Source:Database Interface (Source/Sink)
      Dest: *** Not on Diagram ***
    File -->
               Access DBMS
  Date Last Altered: 11/24/2002 Date Created: 11/24/2002
  ______
Archive-Data
                           Data Flow
  Description:
    Data that has been archived already and it being inputed from a storage
    device.
  Location:
    level 1 (0)
      Source: Manage Archive (Process)
      Dest: Generate Reports (Process)
      Source: Access DBMS (File)
      Dest: Manage Archive (Process)
      Source: Storage Device (File)
      Dest: Manage Archive (Process)
     Generate Reports (5)
      Source: *** Not on Diagram ***
      Dest: Display Report (Process)
     Manage Archive (6)
      Source:*** Not on Diagram ***
      Dest: Manage Storage Device (Process)
      Source: Manage Storage Device (Process)
      Dest: *** Not on Diagram ***
      Source: Storage Device (File)
      Dest: *** Not on Diagram ***
    File -->
                 Access DBMS
    Display Report (5.2)
      Source:*** Not on Diagram ***
      Dest: Separate Data for Calculations (Process)
  Date Last Altered: 11/24/2002 Date Created: 11/24/2002
                            Data Flow
Archiving-Data
  Description:
     Data that is being transferred to a storage device to be archived.
  Location:
    level 1 (0)
      Source: Manage Archive (Process)
      Dest: Storage Device (File)
     Manage Archive (6)
      Source:*** Not on Diagram ***
```

```
Dest: Handle Archiving (Process)
       Source: Manage Archive (Process)
       Dest: *** Not on Diagram ***
   Date Last Altered: 11/24/2002 Date Created: 11/24/2002
                               Data Flow
Archiving-Request
   Description:
     An index to data that is going to be transferred from a database to a
     storage device.
   Location:
     level 1 (0)
       Source: User (Source/Sink)
       Dest: Manage Archive (Process)
     Manage Archive (6)
       Source:*** Not on Diagram ***
       Dest: Handle Archiving (Process)
   Date Last Altered: 11/24/2002 Date Created: 11/24/2002
Authentication-Confirmation
                                   Data Flow
   Description:
     The information displayed to the user verifying their sucessful/failed log in
     attempt.
   Location:
     level 1 (0)
       Source: Authenticate (Process)
       Dest: User (Source/Sink)
     Generate Reports (5)
       Source:*** Not on Diagram ***
       Dest: *** Not on Diagram ***
     Authenticate (1)
       Source: Check Password ( Process )
       Dest: *** Not on Diagram ***
       Source: Authenticate ( Process )
       Dest: User (Source/Sink)
   Date Last Altered: 11/24/2002 Date Created: 11/24/2002
Data-Request
                             Data Flow
   Description:
     The archived data requested to be retrieved from the storage device.
   Location:
     level 1 (0)
       Source: Manage Archive (Process)
       Dest: Storage Device (File)
     Manage Archive (6)
       Source: Manage Storage Device (Process)
       Dest: *** Not on Diagram ***
```

```
Source: Manage Archive (Process)
      Dest: Storage Device (File)
     File -->
                 Access DBMS
  Date Last Altered: 11/24/2002 Date Created: 11/24/2002
                           Data Flow
Duty-Data
  Description:
     The name, date, duration of duties, and calls per month.
  Location:
     level 1 (0)
      Source:User (Source/Sink)
      Dest: Manage Duties (Process)
     Manage Duties (4)
      Source:*** Not on Diagram ***
      Dest: Screen Interface (Source/Sink)
  Date Last Altered: 11/24/2002 Date Created: 11/24/2002
                           Data Flow
Duty-Log
  Description:
     The duty information which needs to be displayed to the user.
  Location:
     level 1 (0)
      Source: Manage Duties (Process)
      Dest: User (Source/Sink)
     Manage Duties (4)
      Source: Screen Interface (Source/Sink)
      Dest: *** Not on Diagram ***
  Date Last Altered: 11/24/2002 Date Created: 11/24/2002
   _____
Duty-Update
                           Data Flow
  Description:
     All new duty data to be inputed into the Access DBMS.
  Location:
     level 1 (0)
      Source: Manage Duties (Process)
      Dest: Access DBMS (File)
     Manage Duties (4)
      Source: Database Interface (Source/Sink)
      Dest: *** Not on Diagram ***
   Date Last Altered: 11/24/2002 Date Created: 11/24/2002
Initials
                        Data Flow
  Description:
     The user's initials that are inputed at the log in screen that will be stored in
     the database.
  Notes:
```

```
2-3 characters in length
  Location:
    level 1 (0)
      Source: Authenticate ( Process )
      Dest: Access DBMS (File)
      Source: Authenticate (Process)
      Dest: Authentication Data (Source/Sink)
    Authenticate (1)
      Source: Process Login Data (Process)
      Dest: *** Not on Diagram ***
  Date Last Altered: 11/24/2002 Date Created: 11/24/2002
Login-Data
                         Data Flow
  Description:
    The initials and password inputed by the user at the log-in screen.
  Location:
    level 1 (0)
      Source: User (Source/Sink)
      Dest: Authenticate (Process)
    Generate Reports (5)
      Source:*** Not on Diagram ***
      Dest: *** Not on Diagram ***
    Authenticate (1)
      Source:*** Not on Diagram ***
      Dest: Process Login Data (Process)
      Source: User (Source/Sink)
      Dest: *** Not on Diagram ***
  Date Last Altered: 11/24/2002 Date Created: 11/24/2002
  _____
Profile-Data
                         Data Flow
  Description:
    Member data requested from the database.
  Location:
    level 1 (0)
      Source: Access DBMS (File)
      Dest: Manage Profiles (Process)
    Manage Profiles (2)
      Source: Access DBMS (File)
      Dest: Database Interface (Source/Sink)
    File -->
              Access DBMS
  Date Last Altered: 11/24/2002 Date Created: 11/24/2002
  ______
Profile-Information
                           Data Flow
  Description:
    The member information to be displayed to the user.
  Location:
```

```
level 1 (0)
      Source: Manage Profiles (Process)
      Dest: User (Source/Sink)
     Manage Profiles (2)
      Source: Screen Interface (Source/Sink)
      Dest: *** Not on Diagram ***
      Source:Relay Info (Process)
      Dest: Screen Interface (Source/Sink)
   Date Last Altered: 11/24/2002 Date Created: 11/24/2002
Profile-Updates
                           Data Flow
  Description:
     Changes made to member profiles.
  Location:
     level 1 (0)
      Source: User (Source/Sink)
      Dest: Manage Profiles (Process)
     Manage Profiles (2)
      Source: User (Source/Sink)
      Dest: Manage Profiles (Process)
  Date Last Altered: 11/24/2002 Date Created: 11/24/2002
Query
                         Data Flow
  Description:
     The report requested from the database.
  Location:
     level 1 (0)
      Source: Generate Reports (Process)
      Dest: Access DBMS (File)
     Generate Reports (5)
      Source: Display Report ( Process )
      Dest: *** Not on Diagram ***
                 Access DBMS
     File -->
     Display Report (5.2)
      Source: Select Data Source (Process)
      Dest: *** Not on Diagram ***
   Date Last Altered: 11/24/2002 Date Created: 11/24/2002
   ______
Query-Results
                            Data Flow
  Description:
     The requested report information as queried from the database.
  Location:
     level 1 (0)
      Source: Access DBMS (File)
      Dest: Generate Reports (Process)
     Generate Reports (5)
```

```
Source:*** Not on Diagram ***
      Dest: Display Report (Process)
                 Access DBMS
     File -->
     Display Report (5.2)
      Source:*** Not on Diagram ***
      Dest: Separate Data for Calculations (Process)
   Date Last Altered: 11/24/2002 Date Created: 11/24/2002
                         Data Flow
Report
  Description:
     One of the 5 different forms of data to be displayed to the user.
  Location:
     level 1 (0)
      Source: Generate Reports (Process)
      Dest: User (Source/Sink)
     Generate Reports (5)
      Source: Display Report (Process)
      Dest: *** Not on Diagram ***
     Display Report (5.2)
      Source: Compile Report ( Process )
      Dest: *** Not on Diagram ***
  Date Last Altered: 11/24/2002 Date Created: 11/24/2002
Report-Query
                            Data Flow
  Description:
     Request for one of the 5 types of reports.
  Location:
     level 1 (0)
      Source: User (Source/Sink)
      Dest: Generate Reports (Process)
     Generate Reports (5)
      Source:*** Not on Diagram ***
      Dest: Select Form (Process)
  Date Last Altered: 11/24/2002 Date Created: 11/24/2002
   _____
Request-Archive
                             Data Flow
  Description:
     Information requested to be archived from the database.
  Location:
     level 1 (0)
      Source: Generate Reports (Process)
      Dest: Manage Archive (Process)
     Generate Reports (5)
      Source: Display Report (Process)
      Dest: *** Not on Diagram ***
     Manage Archive (6)
```

```
Source:*** Not on Diagram ***
      Dest: Manage Storage Device (Process)
     Display Report (5.2)
      Source: Select Data Source (Process)
      Dest: *** Not on Diagram ***
   Date Last Altered: 11/24/2002 Date Created: 11/24/2002
Request-Archived-Info
                                Data Flow
  Description:
     Requested information to be retreived from a storage device.
  Location:
     level 1 (0)
      Source: User (Source/Sink)
      Dest: Generate Reports (Process)
     Generate Reports (5)
      Source: *** Not on Diagram ***
      Dest: Select Form (Process)
   Date Last Altered: 11/24/2002 Date Created: 11/24/2002
Request-Password
                               Data Flow
  Description:
     The password entered by the user to be sent to the authenticate data for
     verification.
  Location:
     level 1 (0)
      Source: Authenticate (Process)
      Dest: Authentication Data (Source/Sink)
     Generate Reports (5)
      Source:*** Not on Diagram ***
      Dest: *** Not on Diagram ***
     Authenticate (1)
      Source: Check Password ( Process )
      Dest: *** Not on Diagram ***
      Source:*** Not on Diagram ***
      Dest: *** Not on Diagram ***
   Date Last Altered: 11/24/2002 Date Created: 11/24/2002
Return-Password
                              Data Flow
  Description:
     Returns whether or not the entered password was found in Authenticate
     Data.
  Location:
     level 1 (0)
      Source: Authentication Data (Source/Sink)
      Dest: Authenticate (Process)
     Generate Reports (5)
```

```
Source:*** Not on Diagram ***
      Dest: Authenticate (Process)
     Authenticate (1)
      Source:*** Not on Diagram ***
      Dest: Check Password (Process)
      Source:*** Not on Diagram ***
      Dest: *** Not on Diagram ***
  Date Last Altered: 11/24/2002 Date Created: 11/24/2002
  ______
Update-Confirmation
                              Data Flow
  Description:
    The data sent back to the database interface confirming that an update has
    been made to the database.
  Location:
    level 1 (0)
      Source: Access DBMS (File)
      Dest: Manage Duties (Process)
      Source: Access DBMS (File)
      Dest: Manage Activities (Process)
     Manage Duties (4)
      Source:*** Not on Diagram ***
      Dest: Database Interface (Source/Sink)
     Manage Activities (3)
      Source:*** Not on Diagram ***
      Dest: Database Interface (Source/Sink)
    File -->
                 Access DBMS
  Date Last Altered: 11/24/2002 Date Created: 11/24/2002
Updated-Profile-Data
                              Data Flow
  Description:
    Member data that has been edited by the user that is being sent to
    update the database
  Location:
    level 1 (0)
      Source: Manage Profiles (Process)
      Dest: Access DBMS (File)
    Manage Profiles (2)
      Source: Database Interface (Source/Sink)
      Dest: Access DBMS (File)
    File -->
                 Access DBMS
  Date Last Altered: 11/24/2002 Date Created: 11/24/2002
```

#### LEVEL 2

## **AUTHENTICATE (1)**

```
Check Password
                                Process
   Description:
     Varifies the user password to allow access to the system.
   Process #: 1.2
   Process Description:
     Takes in the user entered password, sends it to be authenticated and
     then sends the user confirmation on the sucessful or failed log in
     attempt.
   Location:
     Authenticate (1)
       Input Flows:
         Return-Password
         Password
       Output Flows:
         Request-Password
         Authentication-Confirmation
   Date Last Altered: 11/24/2002 Date Created: 11/24/2002
Process Login Data
                                Process
   Description:
     Separates the log in data into initials and password.
   Process #: 1.1
   Process Description:
     Takes the log in information entered by the user and sends the initials to
     be stored in the database and the password to be verified.
   Location:
     Authenticate (1)
       Input Flows:
         Login-Data
       Output Flows:
         Initials
         Password
   Date Last Altered: 11/24/2002 Date Created: 11/24/2002
Authentication-Confirmation Data Flow
   Description:
     The information displayed to the user verifying their sucessful/failed log in
     attempt.
   Location:
```

```
level 1 (0)
       Source: Authenticate (Process)
       Dest: User (Source/Sink)
     Generate Reports (5)
       Source:*** Not on Diagram ***
       Dest: *** Not on Diagram ***
     Authenticate (1)
       Source: Check Password ( Process )
       Dest: *** Not on Diagram ***
       Source: Authenticate (Process)
       Dest: User (Source/Sink)
   Date Last Altered: 11/24/2002 Date Created: 11/24/2002
Initials
                          Data Flow
   Description:
     The user's initials that are inputed at the log in screen that will be stored in
     the database.
   Notes:
     2-3 characters in length
   Location:
     level 1 (0)
       Source: Authenticate (Process)
       Dest: Access DBMS (File)
       Source: Authenticate (Process)
       Dest: Authentication Data (Source/Sink)
     Authenticate (1)
       Source: Process Login Data (Process)
       Dest: *** Not on Diagram ***
   Date Last Altered: 11/24/2002 Date Created: 11/24/2002
Login-Data
                            Data Flow
   Description:
     The initials and password inputed by the user at the log-in screen.
  Location:
     level 1 (0)
       Source: User (Source/Sink)
       Dest: Authenticate (Process)
     Generate Reports (5)
       Source:*** Not on Diagram ***
       Dest: *** Not on Diagram ***
     Authenticate (1)
       Source:*** Not on Diagram ***
       Dest: Process Login Data (Process)
       Source: User (Source/Sink)
       Dest: *** Not on Diagram ***
   Date Last Altered: 11/24/2002 Date Created: 11/24/2002
```

```
Password
                            Data Flow
   Description:
     The password entered by the user.
  Location:
     Authenticate (1)
       Source: Process Login Data (Process)
       Dest: Check Password (Process)
   Date Last Altered: 11/24/2002 Date Created: 11/24/2002
Request-Password
                               Data Flow
  Description:
     The password entered by the user to be sent to the authenticate data for
     verification.
  Location:
     level 1 (0)
       Source: Authenticate (Process)
       Dest: Authentication Data (Source/Sink)
     Generate Reports (5)
      Source:*** Not on Diagram ***
       Dest: *** Not on Diagram ***
     Authenticate (1)
       Source: Check Password ( Process )
       Dest: *** Not on Diagram ***
       Source:*** Not on Diagram ***
       Dest: *** Not on Diagram ***
   Date Last Altered: 11/24/2002 Date Created: 11/24/2002
Return-Password
                               Data Flow
   Description:
     Returns whether or not the entered password was found in Authenticate
     Data.
   Location:
     level 1 (0)
       Source: Authentication Data (Source/Sink)
       Dest: Authenticate (Process)
     Generate Reports (5)
       Source:*** Not on Diagram ***
       Dest: Authenticate (Process)
     Authenticate (1)
      Source:*** Not on Diagram ***
       Dest: Check Password (Process)
       Source:*** Not on Diagram ***
       Dest: *** Not on Diagram ***
   Date Last Altered: 11/24/2002 Date Created: 11/24/2002
```

4/28/03 Detailed Design 37

#### **MANAGE PROFILES (2)**

Add/Edit **Process** Description: Allows the user to add or edit members and member information into the Process #: 2.1 **Process Description:** Takes the inputed user updates and sends it to Relay Info which will send it on to the database interface. Location: Manage Profiles (2) Input Flows: Member-Data Return-Data Output Flows: Update-Data Query-Data Date Last Altered: 11/24/2002 Date Created: 11/24/2002 Relay Info **Process** Description: Transfers the requested member information to the process in which it is needed. Process #: 2.2 Process Description: It can 1) relay member information to be viewed to user. 2) Allow member data in the database to be added or edited or 3) Allow member data stored in the database to be removed. Location: Manage Profiles (2) Input Flows: Viewing-Request **Query-Members** Delete-Request Update-Data Query-Data Return-Data Output Flows: Returned-Member-Data Return-Data Request-Data

```
Profile-Information
  Date Last Altered: 11/24/2002 Date Created: 11/24/2002
  ______
Remove
                         Process
  Description:
    Allows the user to remove a member and their corresponding member
    information from the database.
  Process #: 2.3
  Process Description:
    Takes the remove request made by the user and matches it with the
    database information and removes all relevant information.
  Location:
    Manage Profiles (2)
      Input Flows:
        Remove-Request
        Returned-Member-Data
      Output Flows:
        Query-Members
        Delete-Request
  Date Last Altered: 11/24/2002 Date Created: 11/24/2002
  _____
Delete-Request
                           Data Flow
  Description:
     The index of the data to be deleted.
  Location:
    Manage Profiles (2)
      Source: Remove (Process)
      Dest: Relay Info (Process)
  Date Last Altered: 11/24/2002 Date Created: 11/24/2002
Member-Data
                            Data Flow
  Description:
    Information regarding a volunteer, as entered by the user.
  Notes:
    Data to be stored: First Name, Last Name, Middle Initial, SSN, Street,
    Street2, City, State, Zip, Home Phone, Work Phone.
  Location:
    Manage Activities (3)
      Source: Select Members (Process)
      Dest: Database Interface (Source/Sink)
     Manage Profiles (2)
      Source: Screen Interface (Source/Sink)
      Dest: Add/Edit (Process)
  Date Last Altered: 11/24/2002 Date Created: 11/24/2002
Profile-Data
                         Data Flow
```

```
Description:
    Member data requested from the database.
  Location:
    level 1 (0)
      Source: Access DBMS (File)
      Dest: Manage Profiles (Process)
    Manage Profiles (2)
      Source: Access DBMS (File)
      Dest: Database Interface (Source/Sink)
    File --> Access DBMS
  Date Last Altered: 11/24/2002 Date Created: 11/24/2002
  ______
                            Data Flow
Profile-Information
  Description:
    The member information to be displayed to the user.
  Location:
    level 1 (0)
      Source: Manage Profiles (Process)
      Dest: User (Source/Sink)
    Manage Profiles (2)
      Source: Screen Interface (Source/Sink)
      Dest: *** Not on Diagram ***
      Source:Relay Info (Process)
      Dest: Screen Interface (Source/Sink)
  Date Last Altered: 11/24/2002 Date Created: 11/24/2002
Profile-Updates
                          Data Flow
  Description:
    Changes made to member profiles.
  Location:
    level 1 (0)
      Source: User (Source/Sink)
      Dest: Manage Profiles (Process)
    Manage Profiles (2)
      Source:User (Source/Sink)
      Dest: Manage Profiles (Process)
  Date Last Altered: 11/24/2002 Date Created: 11/24/2002
  ______
Query-Data
                          Data Flow
  Description:
    The requested data to be edited by the user.
  Location:
    Manage Profiles (2)
      Source: Add/Edit (Process)
      Dest: Relay Info (Process)
  Date Last Altered: 11/24/2002 Date Created: 11/24/2002
```

```
Query-Members
                             Data Flow
  Description:
     Member information to be matched up with database members for deletion.
  Location:
     Manage Profiles (2)
      Source: Remove (Process)
      Dest: Relay Info (Process)
  Date Last Altered: 11/24/2002 Date Created: 11/24/2002
Remove-Request
                             Data Flow
  Description:
     The requested member information to be removed from the database.
  Location:
     Manage Profiles (2)
      Source: Screen Interface (Source/Sink)
      Dest: Remove (Process)
  Date Last Altered: 11/24/2002 Date Created: 11/24/2002
Request-Data
                           Data Flow
  Description:
     Information to be retrieved from the database to be viewed by the user.
  Location:
     Manage Profiles (2)
      Source: Relay Info (Process)
      Dest: Database Interface (Source/Sink)
  Date Last Altered: 11/24/2002 Date Created: 11/24/2002
Return-Data
                           Data Flow
  Description:
     Member data retrieved from the database to be edited or viewed by the
     user.
  Location:
     Manage Profiles (2)
      Source: Relay Info (Process)
      Dest: Add/Edit (Process)
      Source: Database Interface ( Source/Sink )
      Dest: Relay Info (Process)
  Date Last Altered: 11/24/2002 Date Created: 11/24/2002
   ______
Returned-Member-Data
                                Data Flow
  Description:
     Member data from the database to be removed.
  Location:
     Manage Profiles (2)
      Source: Relay Info (Process)
```

```
Dest: Remove (Process)
  Date Last Altered: 11/24/2002 Date Created: 11/24/2002
  ______
Update-Data
                        Data Flow
  Description:
    Sends the data edited by the user to be updated to Relay Info to be
    updated to the database.
  Location:
    Manage Profiles (2)
     Source: Add/Edit (Process)
     Dest: Relay Info (Process)
  Date Last Altered: 11/24/2002 Date Created: 11/24/2002
  ______
Updated-Profile-Data Data Flow
  Description:
    Member data that has been edited by the user that is being sent to
    update the database
  Location:
    level 1 (0)
     Source: Manage Profiles (Process)
     Dest: Access DBMS (File)
    Manage Profiles (2)
     Source:Database Interface (Source/Sink)
     Dest: Access DBMS (File)
    File --> Access DBMS
  Date Last Altered: 11/24/2002 Date Created: 11/24/2002
  ______
Viewing-Request
                         Data Flow
  Description:
    The member information requested from the database by the user to be
    viewed.
  Location:
    Manage Profiles (2)
     Source: Screen Interface (Source/Sink)
     Dest: Relay Info (Process)
  Date Last Altered: 11/24/2002 Date Created: 11/24/2002
```

## **MANAGE ACTIVITIES (3)**

```
Calculate
                           Process
  Description:
     Tallies the points in which the members recieve for various
     activities/duties performed.
   Process #: 3.6
   Process Description:
     Takes the inputed activity/duty, by using the guidelines the comptroller
     has designed, it will calculate the points the member recieves.
   Location:
     Manage Activities (3)
       Input Flows:
         Activity-Selection
         Duration
       Output Flows:
         Activity
         Points
   Date Last Altered: 11/24/2002 Date Created: 11/24/2002
   ______
Choose Location
                               Process
  Description:
     Allows the user to enter or select the location of an activity and store it in
     the database.
  Process #: 3.1
  Process Description:
     Takes the user selected/entered location and stores it in the database
     and then displays that information back to the user.
  Location:
     Manage Activities (3)
       Input Flows:
         Location-Selection
       Output Flows:
         Location
         Location
  Date Last Altered: 11/24/2002 Date Created: 11/24/2002
Enter Date And Duration
                                 Process
  Description:
     Stores inputed Date and Duration as objects to be entered into the
     database and also used for calculations.
  Process #: 3.4
```

```
Process Description:
     User enters the date and duration, they are processed through Calculate
     and then stored into the database.
   Location:
     Manage Activities (3)
       Input Flows:
         Entered-Date-and-Duration
       Output Flows:
         Date-and-Duration
         Duration
         Date
   Date Last Altered: 11/24/2002 Date Created: 11/24/2002
Enter Title
                            Process
  Description:
     The user selects the activity title.
   Process #: 3.2
   Process Description:
     The title is highlighted from the screen menu.
   Location:
     Manage Activities (3)
       Input Flows:
         Title
       Output Flows:
         Title
         Selected-Title
   Date Last Altered: 11/24/2002 Date Created: 11/24/2002
Select Activity
                              Process
   Description:
     Takes activity selected by the user and sends it to be calculated which is
     process 2.5
   Process #: 3.3
  Location:
     Manage Activities (3)
       Input Flows:
         Selected-Activity
       Output Flows:
         Activities
         Activity-Selection
   Date Last Altered: 11/24/2002 Date Created: 11/24/2002
Select Members
                                Process
   Description:
     Allows the user to select the members who attended a certain activity.
   Process #: 3.5
```

```
Process Description:
     The user inputs the names of members who were in attendance and then
    sends that information to be calculated.
  Location:
     Manage Activities (3)
      Input Flows:
         Member-Selection
      Output Flows:
         Member-Display
         Member-Data
  Date Last Altered: 11/24/2002 Date Created: 11/24/2002
Activities
                         Data Flow
  Description:
     The activity information to be displayed to the user for confirmation.
  Location:
     Manage Activities (3)
      Source: Select Activity (Process)
      Dest: Screen Interface (Source/Sink)
  Date Last Altered: 11/24/2002 Date Created: 11/24/2002
  _____
Activity
                        Data Flow
  Description:
     The selected activity transferred to the database after calculations take
    place.
  Location:
     Manage Activities (3)
      Source:Calculate ( Process )
      Dest: Database Interface (Source/Sink)
     Calculate (3.6)
      Source: Get Activity Breakdown (Process)
      Dest: *** Not on Diagram ***
  Date Last Altered: 11/24/2002 Date Created: 11/24/2002
                           Data Flow
Activity-DAta
  Description:
     All the activity data inputted by the user.
  Location:
     level 1 (0)
      Source: User (Source/Sink)
      Dest: Manage Activities (Process)
     Manage Activities (3)
      Source:*** Not on Diagram ***
      Dest: Screen Interface (Source/Sink)
  Date Last Altered: 11/24/2002 Date Created: 11/24/2002
```

```
Activity-Log
                         Data Flow
  Description:
    The activity information which needs to be displayed to the user.
  Location:
    level 1 (0)
      Source: Manage Activities (Process)
      Dest: User (Source/Sink)
    Manage Activities (3)
      Source: Screen Interface (Source/Sink)
      Dest: *** Not on Diagram ***
  Date Last Altered: 11/24/2002 Date Created: 11/24/2002
  ______
Activity-Selection
                   Data Flow
  Description:
    The user selected activity which is being sent to be calculated.
  Location:
    Manage Activities (3)
      Source: Select Activity ( Process )
      Dest: Calculate (Process)
    Calculate (3.6)
      Source:*** Not on Diagram ***
      Dest: Get Activity Breakdown (Process)
  Date Last Altered: 11/24/2002 Date Created: 11/24/2002
  _____
Activity-Update
                          Data Flow
  Description:
    The new activity information to be sent to the database to update it.
  Location:
    level 1 (0)
      Source: Manage Activities (Process)
      Dest: Access DBMS (File)
    Manage Activities (3)
      Source: Database Interface (Source/Sink)
      Dest: *** Not on Diagram ***
    File --> Access DBMS
  Date Last Altered: 11/24/2002 Date Created: 11/24/2002
  _____
                      Data Flow
Date
  Description:
    The date, composed of the day, month and year.
  Location:
    Manage Activities (3)
      Source: Enter Date and Duration (Process)
      Dest: Database Interface (Source/Sink)
  Date Last Altered: 11/24/2002 Date Created: 11/24/2002
```

```
Date-and-Duration
                             Data Flow
  Description:
     The date of the activity or duty along with the duration.
  Location:
     Manage Activities (3)
      Source: Enter Date and Duration (Process)
      Dest: Screen Interface (Source/Sink)
  Date Last Altered: 11/24/2002 Date Created: 11/24/2002
  _____
Duration
                         Data Flow
  Description:
     The amount of time spent, in hours and minutes.
  Location:
     Manage Activities (3)
      Source: Enter Date and Duration (Process)
      Dest: Calculate (Process)
     Calculate (3.6)
      Source:*** Not on Diagram ***
      Dest: Calculate Points (Process)
  Date Last Altered: 11/24/2002 Date Created: 11/24/2002
  _____
Entered-Date-and-Duration
                              Data Flow
  Description:
     It is the date and duration as inputed by the user.
  Location:
     Manage Activities (3)
      Source: Screen Interface (Source/Sink)
      Dest: Enter Date And Duration (Process)
  Date Last Altered: 11/24/2002 Date Created: 11/24/2002
Location
                         Data Flow
  Description:
     The location of the activity as inputed by the user.
  Location:
     Manage Activities (3)
      Source: Choose Location (Process)
      Dest: Screen Interface (Source/Sink)
      Source: Choose Location (Process)
      Dest: Database Interface (Source/Sink)
  Date Last Altered: 11/24/2002 Date Created: 11/24/2002
Location-Selection
                            Data Flow
  Description:
     The location to be displayed through the screen interface.
     Manage Activities (3)
```

```
Source: Screen Interface (Source/Sink)
      Dest: Choose Location (Process)
  Date Last Altered: 11/24/2002 Date Created: 11/24/2002
  _____
Member-Data
                           Data Flow
  Description:
    Information regarding a volunteer, as entered by the user.
  Notes:
    Data to be stored: First Name, Last Name, Middle Initial, SSN, Street,
    Street2, City, State, Zip, Home Phone, Work Phone.
  Location:
    Manage Activities (3)
      Source: Select Members (Process)
      Dest: Database Interface (Source/Sink)
     Manage Profiles (2)
      Source: Screen Interface (Source/Sink)
      Dest: Add/Edit (Process)
  Date Last Altered: 11/24/2002 Date Created: 11/24/2002
Member-Display
                     Data Flow
  Description:
    The information to be displayed regarding a specific member.
  Location:
    Manage Activities (3)
      Source: Select Members (Process)
      Dest: Screen Interface (Source/Sink)
  Date Last Altered: 11/24/2002 Date Created: 11/24/2002
Member-Selection
                             Data Flow
  Description:
    The name of the member selected by the user.
  Location:
    Manage Activities (3)
      Source: Screen Interface (Source/Sink)
      Dest: Select Members (Process)
  Date Last Altered: 11/24/2002 Date Created: 11/24/2002
  _____
Points
                        Data Flow
  Description:
    The calculated points the member recieves towards retirement based on
    the activities/duties performed.
  Location:
    Manage Activities (3)
      Source: Calculate (Process)
      Dest: Database Interface (Source/Sink)
    Calculate (3.6)
```

```
Source: Calculate Points ( Process )
      Dest: *** Not on Diagram ***
  Date Last Altered: 11/24/2002 Date Created: 11/24/2002
  _____
Selected-Activity
                            Data Flow
  Description:
     The activity selected by the user in the screen interface.
  Location:
     Manage Activities (3)
      Source: Screen Interface (Source/Sink)
      Dest: Select Activity (Process)
  Date Last Altered: 11/24/2002 Date Created: 11/24/2002
Selected-Title
                           Data Flow
  Description:
     The title that has been highlighted by the user.
  Location:
     Manage Activities (3)
      Source:Enter Title (Process)
      Dest: Screen Interface (Source/Sink)
  Date Last Altered: 11/24/2002 Date Created: 11/24/2002
Title
                        Data Flow
  Description:
     The activity title; user will be able to select from a pull down menu.
  Location:
     Manage Activities (3)
      Source: Screen Interface (Source/Sink)
      Dest: Enter Title (Process)
      Source:Enter Title (Process)
      Dest: Database Interface (Source/Sink)
  Date Last Altered: 11/24/2002 Date Created: 11/24/2002
Update-Confirmation
                              Data Flow
  Description:
     The data sent back to the database interface confirming that an update has
     been made to the database.
  Location:
     level 1 (0)
      Source: Access DBMS (File)
      Dest: Manage Duties (Process)
      Source: Access DBMS (File)
      Dest: Manage Activities (Process)
     Manage Duties (4)
      Source:*** Not on Diagram ***
      Dest: Database Interface (Source/Sink)
```

Manage Activities (3)
Source:\*\*\* Not on Diagram \*\*\*
Dest: Database Interface (Source/Sink)

File --> Access DBMS

Date Last Altered:11/24/2002 Date Created:11/24/2002

#### **MANAGE DUTIES (4)**

Choose Name **Process** Description: Allows the user to choose a member name to record duty data in the Process #: 41 Process Description: The user selects a name and the name is displayed to the user and the information is updated in the database. Location: Manage Duties (4) Input Flows: Name-Selection Return-Names Output Flows: Member-Name **Query-Names** Date Last Altered: 11/24/2002 Date Created: 11/24/2002 Display Info Process Description: Displays the member names chosen by the user along with all other relevent information. Process #: 42 Process Description: Takes the member name which has been selected by the user and retrieves all corresponding data from the database and displays it. Location: Manage Duties (4) Input Flows: New-Duty-Data Member-Name Return-Member-Info Output Flows: Display-Member-Data Query-Member-Info Date Last Altered: 11/24/2002 Date Created: 11/24/2002 Enter Duty Info Process Description:

Takes the inputed duty data and stores it into the database.

```
Process #: 43
   Process Description:
     User enters all duty data through the screen interface and as entered,
     the display will refresh and show the new data. When the user is done,
     the data is committed to the database.
  Location:
     Manage Duties (4)
      Input Flows:
         Enter-Duty-Data
      Output Flows:
         New-Duty-Data
         Commit-Data
  Date Last Altered: 11/24/2002 Date Created: 11/24/2002
Commit-Data
                             Data Flow
  Description:
     The information that the user made which is sent to the database for
     update.
  Location:
     Manage Duties (4)
      Source:Enter Duty Info (Process)
      Dest: Database Interface (Source/Sink)
   Date Last Altered: 11/24/2002 Date Created: 11/24/2002
   _____
Display-Member-Data
                                Data Flow
  Description:
     The member information that is to be displayed to the user.
  Location:
     Manage Duties (4)
      Source: Display Info (Process)
      Dest: Screen Interface (Source/Sink)
  Date Last Altered: 11/24/2002 Date Created: 11/24/2002
Duty-Data
                           Data Flow
  Description:
     The name, date, duration of duties, and calls per month.
  Location:
     level 1 (0)
      Source: User (Source/Sink)
      Dest: Manage Duties (Process)
     Manage Duties (4)
      Source:*** Not on Diagram ***
      Dest: Screen Interface (Source/Sink)
  Date Last Altered: 11/24/2002 Date Created: 11/24/2002
Duty-Log
                           Data Flow
```

```
Description:
     The duty information which needs to be displayed to the user.
   Location:
     level 1 (0)
       Source: Manage Duties (Process)
       Dest: User (Source/Sink)
     Manage Duties (4)
       Source: Screen Interface (Source/Sink)
       Dest: *** Not on Diagram ***
   Date Last Altered: 11/24/2002 Date Created: 11/24/2002
                             Data Flow
Duty-Update
   Description:
     All new duty data to be inputed into the Access DBMS.
   Location:
     level 1 (0)
       Source: Manage Duties (Process)
       Dest: Access DBMS (File)
     Manage Duties (4)
       Source: Database Interface (Source/Sink)
       Dest: *** Not on Diagram ***
   Date Last Altered: 11/24/2002 Date Created: 11/24/2002
Enter-Duty-Data
                             Data Flow
  Description:
     Holds the name, year, month, day, duration, minutes and calls per month.
   Location:
     Manage Duties (4)
       Source: Screen Interface (Source/Sink)
       Dest: Enter Duty Info (Process)
   Date Last Altered: 11/24/2002 Date Created: 11/24/2002
Member-Name
                               Data Flow
   Description:
     The name of the specific volunteer to be stored in the database.
   Location:
     Manage Duties (4)
       Source: Choose Name (Process)
       Dest: Display Info (Process)
   Date Last Altered: 11/24/2002 Date Created: 11/24/2002
Name-Selection
                              Data Flow
   Description:
     The name of the volunteer selected by the user.
   Location:
     Manage Duties (4)
```

```
Source: Screen Interface (Source/Sink)
      Dest: Choose Name (Process)
  Date Last Altered: 11/24/2002 Date Created: 11/24/2002
  _____
New-Duty-Data
                          Data Flow
  Description:
    The duty information that was entered by the user to be displayed.
  Location:
    Manage Duties (4)
      Source:Enter Duty Info (Process)
      Dest: Display Info (Process)
  Date Last Altered: 11/24/2002 Date Created: 11/24/2002
  ______
Query-Member-Info Data Flow
  Description:
    Member name sent to the database in order to retrieve the other member
    information
  Location:
    Manage Duties (4)
      Source: Display Info (Process)
      Dest: Database Interface (Source/Sink)
  Date Last Altered: 11/24/2002 Date Created: 11/24/2002
Query-Names
                          Data Flow
  Description:
    Name to be matched up with the database.
  Location:
    Manage Duties (4)
      Source: Choose Name (Process)
      Dest: Database Interface (Source/Sink)
  Date Last Altered: 11/24/2002 Date Created: 11/24/2002
Return-Member-Info
                            Data Flow
  Description:
    Retrieved duty information from the database to be displayed to the user.
  Location:
    Manage Duties (4)
      Source: Database Interface (Source/Sink)
      Dest: Display Info (Process)
  Date Last Altered: 11/24/2002 Date Created: 11/24/2002
  _____
                          Data Flow
Return-Names
  Description:
    Names retrieved from the database to be sent to process 1.1
  Location:
    Manage Duties (4)
      Source: Database Interface (Source/Sink)
```

Dest: Choose Name (Process) Date Last Altered: 11/24/2002 Date Created: 11/24/2002 \_\_\_\_\_\_ **Update-Confirmation** Data Flow Description: The data sent back to the database interface confirming that an update has been made to the database. Location: level 1 (0) Source: Access DBMS (File) Dest: Manage Duties (Process) Source: Access DBMS (File) Dest: Manage Activities (Process) Manage Duties (4) Source:\*\*\* Not on Diagram \*\*\* Dest: Database Interface (Source/Sink) Manage Activities (3) Source:\*\*\* Not on Diagram \*\*\* Dest: Database Interface (Source/Sink)

Date Last Altered: 11/24/2002 Date Created: 11/24/2002

Access DBMS

File -->

#### **GENERATE REPORTS (5)**

```
Calculating for Reports
                                 Process
   Description:
     Determines which members have met the requirements for retirement
   Process #: 5.3
   Process Description:
     Takes the calculations for all the activities and duties and then
     determines whether or not the members meet the retirement benefits.
   Location:
     Generate Reports (5)
       Input Flows:
         Data-for-Calculations
       Output Flows:
         Calculation-Results
   Date Last Altered: 11/24/2002 Date Created: 11/24/2002
Display Report
                               Process
   Description:
     Displays the information for report the user has selected.
   Process #: 5.2
   Process Description:
     Displays the information for one of the 5 main reports.
   Location:
     Generate Reports (5)
       Input Flows:
         Display-Report
         Archive-Data
         Query-Results
         Calculation-Results
       Output Flows:
         Report
         Request-Archive
         Query
         Data-for-Calculations
   Date Last Altered: 11/24/2002 Date Created: 11/24/2002
Select Form
                              Process
   Description:
     Allows the user to select one of the 5 types of forms.
   Process #: 5.1
```

```
Process Description:
     Takes the type of report the user wants to view and sends it on to be
     processed by display reports.
  Location:
     Generate Reports (5)
      Input Flows:
         Request-Archived-Info
         Report-Query
      Output Flows:
         Display-Report
  Date Last Altered: 11/24/2002 Date Created: 11/24/2002
Archive-Data
                            Data Flow
  Description:
     Data that has been archived already and it being inputed from a storage
     device.
  Location:
     level 1 (0)
      Source: Manage Archive (Process)
      Dest: Generate Reports (Process)
      Source: Access DBMS (File)
      Dest: Manage Archive (Process)
      Source: Storage Device (File)
      Dest: Manage Archive (Process)
     Generate Reports (5)
      Source:*** Not on Diagram ***
      Dest: Display Report (Process)
     Manage Archive (6)
      Source:*** Not on Diagram ***
      Dest: Manage Storage Device (Process)
      Source: Manage Storage Device (Process)
      Dest: *** Not on Diagram ***
      Source: Storage Device (File)
      Dest: *** Not on Diagram ***
     File -->
               Access DBMS
     Display Report (5.2)
      Source:*** Not on Diagram ***
      Dest: Separate Data for Calculations (Process)
  Date Last Altered: 11/24/2002 Date Created: 11/24/2002
  ______
Calculation-Results
                             Data Flow
  Description:
     The final information regarding whether or not the member qualifies for
     retirement benefits and is displayed to the user.
  Location:
     Generate Reports (5)
```

```
Source: Calculating for Reports (Process)
      Dest: Display Report (Process)
     Calculating for Reports (5.3)
      Source:Return Results (Process)
      Dest: *** Not on Diagram ***
     Display Report (5.2)
      Source:*** Not on Diagram ***
      Dest: Compile Report (Process)
   Date Last Altered: 11/24/2002 Date Created: 11/24/2002
Data-for-Calculations
                              Data Flow
  Description:
     The total credits obtained by a specific member.
  Location:
     Generate Reports (5)
      Source: Display Report (Process)
      Dest: Calculating for Reports (Process)
     Calculating for Reports (5.3)
      Source:*** Not on Diagram ***
      Dest: Separate Data (Process)
     Display Report (5.2)
      Source: Separate Data for Calculations (Process)
      Dest: *** Not on Diagram ***
  Date Last Altered:11/24/2002 Date Created:11/24/2002
   _____
Display-Report
                            Data Flow
  Description:
     Sends the report information to the process Display Report.
  Location:
     Generate Reports (5)
      Source: Select Form (Process)
      Dest: Display Report (Process)
     Display Report (5.2)
      Source:*** Not on Diagram ***
      Dest: Select Data Source (Process)
  Date Last Altered: 11/24/2002 Date Created: 11/24/2002
Query
                         Data Flow
  Description:
     The report requested from the database.
  Location:
     level 1 (0)
      Source: Generate Reports (Process)
      Dest: Access DBMS (File)
     Generate Reports (5)
      Source: Display Report (Process)
```

```
Dest: *** Not on Diagram ***
     File -->
                 Access DBMS
     Display Report (5.2)
      Source: Select Data Source (Process)
      Dest: *** Not on Diagram ***
   Date Last Altered: 11/24/2002 Date Created: 11/24/2002
Query-Results
                            Data Flow
  Description:
     The requested report information as queried from the database.
  Location:
     level 1 (0)
      Source: Access DBMS (File)
      Dest: Generate Reports (Process)
     Generate Reports (5)
      Source:*** Not on Diagram ***
      Dest: Display Report (Process)
                 Access DBMS
     File -->
     Display Report (5.2)
      Source:*** Not on Diagram ***
      Dest: Separate Data for Calculations (Process)
  Date Last Altered: 11/24/2002 Date Created: 11/24/2002
                         Data Flow
Report
  Description:
     One of the 5 different forms of data to be displayed to the user.
  Location:
     level 1 (0)
      Source: Generate Reports (Process)
      Dest: User (Source/Sink)
     Generate Reports (5)
      Source: Display Report (Process)
      Dest: *** Not on Diagram ***
     Display Report (5.2)
      Source: Compile Report (Process)
      Dest: *** Not on Diagram ***
   Date Last Altered:11/24/2002 Date Created:11/24/2002
   ______
Report-Query
                            Data Flow
  Description:
     Request for one of the 5 types of reports.
  Location:
     level 1 (0)
      Source: User (Source/Sink)
      Dest: Generate Reports (Process)
     Generate Reports (5)
```

```
Source:*** Not on Diagram ***
      Dest: Select Form (Process)
  Date Last Altered: 11/24/2002 Date Created: 11/24/2002
  _____
Request-Archive
                            Data Flow
  Description:
    Information requested to be archived from the database.
  Location:
    level 1 (0)
      Source: Generate Reports (Process)
      Dest: Manage Archive (Process)
    Generate Reports (5)
      Source: Display Report (Process)
      Dest: *** Not on Diagram ***
     Manage Archive (6)
      Source:*** Not on Diagram ***
      Dest: Manage Storage Device (Process)
    Display Report (5.2)
      Source: Select Data Source (Process)
      Dest: *** Not on Diagram ***
  Date Last Altered: 11/24/2002 Date Created: 11/24/2002
Request-Archived-Info Data Flow
  Description:
    Requested information to be retreived from a storage device.
  Location:
    level 1 (0)
      Source: User (Source/Sink)
      Dest: Generate Reports (Process)
    Generate Reports (5)
      Source:*** Not on Diagram ***
      Dest: Select Form (Process)
  Date Last Altered: 11/24/2002 Date Created: 11/24/2002
```

## **MANAGE ARCHIVE (6)**

```
Handle Archiving
                                Process
   Description:
     Retrieves data to be archived from the database.
   Process #: 6.2
   Process Description:
     Takes the inputed archive request and retrieves the data from the
     database and returns it to be sent to the storage device.
   Location:
     Manage Archive (6)
       Input Flows:
         Archiving-Request
       Output Flows:
         Data-Request
         Archiving-Data
   Date Last Altered: 11/24/2002 Date Created: 11/24/2002
Manage Storage Device
                                   Process
   Description:
     Both takes the data to be archived and transfers it to the storage device,
     and retrieves the storage device for reports.
   Process #: 6.1
   Process Description:
     Takes the requested archive information from Generate Reports and
     retrieves the data from the storage device or takes the archiving data
     from 4.2 and stores it in the storage device.
   Location:
     Manage Archive (6)
       Input Flows:
         Request-Archive
         Archive-Data
         Archiving-Data
       Output Flows:
         Archive-Data
         Data-Request
         Archive-Data
   Date Last Altered: 11/24/2002 Date Created: 11/24/2002
Archive-Data
                              Data Flow
   Description:
     Data that has been archived already and it being inputed from a storage
     device.
```

```
Location:
     level 1 (0)
      Source: Manage Archive (Process)
      Dest: Generate Reports (Process)
      Source: Access DBMS (File)
      Dest: Manage Archive (Process)
      Source: Storage Device (File)
      Dest: Manage Archive (Process)
     Generate Reports (5)
      Source:*** Not on Diagram ***
      Dest: Display Report (Process)
     Manage Archive (6)
      Source:*** Not on Diagram ***
      Dest: Manage Storage Device (Process)
      Source: Manage Storage Device (Process)
      Dest: *** Not on Diagram ***
      Source: Storage Device (File)
      Dest: *** Not on Diagram ***
                 Access DBMS
     File -->
     Display Report (5.2)
      Source:*** Not on Diagram ***
      Dest: Separate Data for Calculations (Process)
  Date Last Altered: 11/24/2002 Date Created: 11/24/2002
Archiving-Data
                            Data Flow
  Description:
     Data that is being transferred to a storage device to be archived.
  Location:
     level 1 (0)
      Source: Manage Archive (Process)
      Dest: Storage Device (File)
     Manage Archive (6)
      Source:*** Not on Diagram ***
      Dest: Handle Archiving (Process)
      Source: Manage Archive (Process)
      Dest: *** Not on Diagram ***
  Date Last Altered: 11/24/2002 Date Created: 11/24/2002
  ______
Archiving-Request
                              Data Flow
  Description:
     An index to data that is going to be transferred from a database to a
     storage device.
  Location:
     level 1 (0)
      Source: User (Source/Sink)
      Dest: Manage Archive (Process)
```

```
Manage Archive (6)
       Source:*** Not on Diagram ***
       Dest: Handle Archiving (Process)
   Date Last Altered: 11/24/2002 Date Created: 11/24/2002
                             Data Flow
Data-Request
   Description:
     The archived data requested to be retrieved from the storage device.
   Location:
     level 1 (0)
       Source: Manage Archive (Process)
       Dest: Storage Device (File)
     Manage Archive (6)
       Source: Manage Storage Device (Process)
      Dest: *** Not on Diagram ***
       Source: Manage Archive (Process)
       Dest: Storage Device (File)
                  Access DBMS
     File -->
   Date Last Altered: 11/24/2002 Date Created: 11/24/2002
Request-Archive
                              Data Flow
   Description:
     Information requested to be archived from the database.
  Location:
     level 1 (0)
       Source: Generate Reports (Process)
       Dest: Manage Archive (Process)
     Generate Reports (5)
       Source: Display Report (Process)
       Dest: *** Not on Diagram ***
     Manage Archive (6)
      Source:*** Not on Diagram ***
       Dest: Manage Storage Device (Process)
     Display Report (5.2)
       Source: Select Data Source (Process)
       Dest: *** Not on Diagram ***
   Date Last Altered: 11/24/2002 Date Created: 11/24/2002
```

# LEVEL 3 DISPLAY REPORT (5.2)

```
Compile Report
                                Process
   Description:
     Puts together the report to be outputed to the user.
   Process #: 5.2.3
   Process Description:
     Takes in the calculation results from 5.3 and the report data from 5.2.2
     and generates the report to be seen by the user.
   Location:
     Display Report (5.2)
       Input Flows:
         Calculation-Results
         Report-Data
       Output Flows:
         Report
   Date Last Altered: 11/24/2002 Date Created: 11/24/2002
Select Data Source
                                Process
   Description:
     Allows the user to choose to access the archive or the database.
   Process #: 5.2.1
   Process Description:
     Provides the link between the user and the Access DBMS or the
     Archives.
  Location:
     Display Report (5.2)
       Input Flows:
         Display-Report
       Output Flows:
         Request-Archive
         Ouerv
   Date Last Altered: 11/24/2002 Date Created: 11/24/2002
Separate Data for Calculations
                                    Process
   Description:
     Breaks down the data to be sent for calculating.
   Process #: 5.2.2
   Process Description:
     Finds the information needed for calculations from either the Access
     DBMS, or an archive.
  Location:
     Display Report (5.2)
       Input Flows:
         Query-Results
```

```
Archive-Data
       Output Flows:
         Data-for-Calculations
         Report-Data
   Date Last Altered: 11/24/2002 Date Created: 11/24/2002
Archive-Data
                             Data Flow
  Description:
     Data that has been archived already and it being inputed from a storage
  Location:
     level 1 (0)
       Source: Manage Archive (Process)
       Dest: Generate Reports (Process)
       Source: Access DBMS (File)
       Dest: Manage Archive (Process)
       Source: Storage Device (File)
       Dest: Manage Archive (Process)
     Generate Reports (5)
      Source:*** Not on Diagram ***
       Dest: Display Report (Process)
     Manage Archive (6)
       Source:*** Not on Diagram ***
       Dest: Manage Storage Device (Process)
       Source: Manage Storage Device (Process)
       Dest: *** Not on Diagram ***
       Source:Storage Device (File)
       Dest: *** Not on Diagram ***
     File -->
                  Access DBMS
     Display Report (5.2)
       Source:*** Not on Diagram ***
       Dest: Separate Data for Calculations (Process)
   Date Last Altered: 11/24/2002 Date Created: 11/24/2002
                              Data Flow
Calculation-Results
  Description:
     The final information regarding whether or not the member qualifies for
     retirement benefits and is displayed to the user.
  Location:
     Generate Reports (5)
       Source: Calculating for Reports (Process)
       Dest: Display Report (Process)
     Calculating for Reports (5.3)
       Source: Return Results (Process)
       Dest: *** Not on Diagram ***
     Display Report (5.2)
```

```
Source:*** Not on Diagram ***
      Dest: Compile Report (Process)
   Date Last Altered: 11/24/2002 Date Created: 11/24/2002
   _____
Data-for-Calculations
                              Data Flow
   Description:
     The total credits obtained by a specific member.
  Location:
     Generate Reports (5)
      Source: Display Report (Process)
      Dest: Calculating for Reports (Process)
     Calculating for Reports (5.3)
      Source:*** Not on Diagram ***
      Dest: Separate Data (Process)
     Display Report (5.2)
      Source: Separate Data for Calculations (Process)
      Dest: *** Not on Diagram ***
   Date Last Altered: 11/24/2002 Date Created: 11/24/2002
Display-Report
                            Data Flow
  Description:
     Sends the report information to the process Display Report.
  Location:
     Generate Reports (5)
      Source: Select Form (Process)
      Dest: Display Report (Process)
     Display Report (5.2)
      Source:*** Not on Diagram ***
      Dest: Select Data Source (Process)
  Date Last Altered: 11/24/2002 Date Created: 11/24/2002
Query
                         Data Flow
  Description:
     The report requested from the database.
  Location:
     level 1 (0)
      Source: Generate Reports (Process)
      Dest: Access DBMS (File)
     Generate Reports (5)
      Source: Display Report (Process)
      Dest: *** Not on Diagram ***
                 Access DBMS
     File -->
     Display Report (5.2)
      Source: Select Data Source (Process)
      Dest: *** Not on Diagram ***
  Date Last Altered: 11/24/2002 Date Created: 11/24/2002
```

```
Query-Results
                             Data Flow
  Description:
     The requested report information as queried from the database.
  Location:
     level 1 (0)
       Source: Access DBMS (File)
       Dest: Generate Reports (Process)
     Generate Reports (5)
       Source:*** Not on Diagram ***
       Dest: Display Report (Process)
     File -->
                Access DBMS
     Display Report (5.2)
      Source:*** Not on Diagram ***
       Dest: Separate Data for Calculations (Process)
  Date Last Altered: 11/24/2002 Date Created: 11/24/2002
                          Data Flow
Report
  Description:
     One of the 5 different forms of data to be displayed to the user.
  Location:
     level 1 (0)
       Source: Generate Reports (Process)
       Dest: User (Source/Sink)
     Generate Reports (5)
       Source: Display Report (Process)
      Dest: *** Not on Diagram ***
     Display Report (5.2)
       Source: Compile Report (Process)
       Dest: *** Not on Diagram ***
   Date Last Altered: 11/24/2002 Date Created: 11/24/2002
Report-Data
                            Data Flow
  Description:
     Contains all the report data from either the archive or the database.
   Location:
     Display Report (5.2)
       Source: Separate Data for Calculations (Process)
       Dest: Compile Report (Process)
   Date Last Altered: 11/24/2002 Date Created: 11/24/2002
Request-Archive
                              Data Flow
  Description:
     Information requested to be archived from the database.
  Location:
     level 1 (0)
```

Source:Generate Reports (Process)

Dest: Manage Archive (Process)

Generate Reports (5)

Source: Display Report (Process)

Dest: \*\*\* Not on Diagram \*\*\*

Manage Archive (6)

Source:\*\*\* Not on Diagram \*\*\*

Dest: Manage Storage Device (Process)

Display Report (5.2)

Source: Select Data Source (Process)

Dest: \*\*\* Not on Diagram \*\*\*

Date Last Altered: 11/24/2002 Date Created: 11/24/2002

\_\_\_\_\_

## **CALCULATING FOR REPORTS (5.3)**

Calculate Position **Process** Description: Calculates the number of points you get for the position of the member. Process #: 5.3.2 **Process Description:** Takes in the separated data and calculates the number of points that should be returned based on the members position. Location: Calculating for Reports (5.3) Input Flows: Elected-or-Appointed-Position Output Flows: **Position-Points** Date Last Altered: 11/24/2002 Date Created: 11/24/2002 Calculate Response **Process** Description: Calculates the points to be allotted for the responses the member responded to. Process #: 5.3.3 Process Description: Takes in the number of responses from the separated data and calculates the number of points to be given for the specific number responded to. Location: Calculating for Reports (5.3) Input Flows: Number-Responses Output Flows: **Response-Points** Date Last Altered: 11/24/2002 Date Created: 11/24/2002 Calculate Sleep/Stand-by Process Description: Calculates the number of points to be given out for sleep and stand-by time. Process #: 5.3.4 Process Description: Takes in the sleep or stand-by hours and uses the calculations to compute the number of points to be given out. Location: Calculating for Reports (5.3)

```
Input Flows:
         Sleep-or-Stand-by-Hours
       Output Flows:
         Sleep-or-Stand-by-Points
   Date Last Altered: 11/24/2002 Date Created: 11/24/2002
Return Results
                              Process
  Description:
     Returns the total number of points calculated.
   Process #: 5.3.5
   Process Description:
     Adds together the points found from the members position, calls
     responded to, and sleep/stand-by time, and returns them.
  Location:
     Calculating for Reports (5.3)
       Input Flows:
         Position-Points
         Response-Points
         Sleep-or-Stand-by-Points
       Output Flows:
         Calculation-Results
   Date Last Altered: 11/24/2002 Date Created: 11/24/2002
Separate Data
                              Process
   Description:
     Breaks the data down into specific variables.
   Process #: 5.3.1
   Process Description:
     The variables that are broken down by this process are the members
     position, number of calls responded to, and sleep/stand-by hours.
   Location:
     Calculating for Reports (5.3)
       Input Flows:
         Data-for-Calculations
       Output Flows:
         Elected-or-Appointed-Position
         Sleep-or-Stand-by-Hours
         Number-Responses
   Date Last Altered: 11/24/2002 Date Created: 11/24/2002
Calculation-Results
                                Data Flow
   Description:
     The final information regarding whether or not the member qualifies for
     retirement benefits and is displayed to the user.
   Location:
     Generate Reports (5)
```

```
Source: Calculating for Reports (Process)
      Dest: Display Report (Process)
     Calculating for Reports (5.3)
      Source:Return Results (Process)
      Dest: *** Not on Diagram ***
     Display Report (5.2)
      Source:*** Not on Diagram ***
      Dest: Compile Report (Process)
  Date Last Altered: 11/24/2002 Date Created: 11/24/2002
Data-for-Calculations
                              Data Flow
  Description:
     The total credits obtained by a specific member.
  Location:
    Generate Reports (5)
      Source: Display Report (Process)
      Dest: Calculating for Reports (Process)
     Calculating for Reports (5.3)
      Source:*** Not on Diagram ***
      Dest: Separate Data (Process)
     Display Report (5.2)
      Source: Separate Data for Calculations (Process)
      Dest: *** Not on Diagram ***
  Date Last Altered: 11/24/2002 Date Created: 11/24/2002
  _____
Elected-or-Appointed-Position
                                 Data Flow
  Description:
     The current position of the member.
  Location:
     Calculating for Reports (5.3)
      Source: Separate Data (Process)
      Dest: Calculate Position (Process)
  Date Last Altered: 11/24/2002 Date Created: 11/24/2002
                              Data Flow
Number-Responses
  Description:
     The number of responses a member has responded to.
  Location:
     Calculating for Reports (5.3)
      Source: Separate Data (Process)
      Dest: Calculate Response (Process)
  Date Last Altered: 11/24/2002 Date Created: 11/24/2002
Position-Points
                           Data Flow
  Description:
     The points calculated from the members position.
```

```
Location:
    Calculating for Reports (5.3)
      Source: Calculate Position (Process)
      Dest: Return Results (Process)
  Date Last Altered: 11/24/2002 Date Created: 11/24/2002
                        Data Flow
Response-Points
  Description:
    The number of points calculated based on the number of calls responded
  Location:
    Calculating for Reports (5.3)
      Source: Calculate Response (Process)
      Dest: Return Results (Process)
  Date Last Altered: 11/24/2002 Date Created: 11/24/2002
  ______
Sleep-or-Stand-by-Hours Data Flow
  Description:
    The number of hours a member has spent on stand-by or sleeping on call.
  Location:
    Calculating for Reports (5.3)
      Source: Separate Data (Process)
      Dest: Calculate Sleep/Stand-by (Process)
  Date Last Altered: 11/24/2002 Date Created: 11/24/2002
  _____
Sleep-or-Stand-by-Points Data Flow
  Description:
    The calculated number of points based on sleep or stand-by hours.
  Location:
    Calculating for Reports (5.3)
      Source: Calculate Sleep/Stand-by (Process)
      Dest: Return Results (Process)
  Date Last Altered: 11/24/2002 Date Created: 11/24/2002
```

## CALCULATE (5.6)

```
Calculate Points
                             Process
   Description:
     Calculates the amount of points that should be allotted.
   Process #: 3.6.2
   Process Description:
     Takes in the variables required from activity and calculates the number
     of points to enter into the database.
   Location:
     Calculate (3.6)
      Input Flows:
         Duration
         Calculate-Variables
      Output Flows:
         Points
   Date Last Altered: 11/24/2002 Date Created: 11/24/2002
Get Activity Breakdown
                                 Process
   Description:
     Breaks down the activity information.
   Process #: 3.6.1
   Process Description:
     Takes the variables needed from activities to be passed on to calculate
     the points with.
  Location:
     Calculate (3.6)
      Input Flows:
         Activity-Selection
      Output Flows:
         Activity
         Calculate-Variables
   Date Last Altered: 11/24/2002 Date Created: 11/24/2002
   _____
                          Data Flow
Activity
  Description:
     The selected activity transferred to the database after calculations take
     place.
  Location:
     Manage Activities (3)
      Source: Calculate (Process)
      Dest: Database Interface (Source/Sink)
     Calculate (3.6)
```

```
Source: Get Activity Breakdown (Process)
      Dest: *** Not on Diagram ***
  Date Last Altered: 11/24/2002 Date Created: 11/24/2002
  _____
Activity-Selection
                           Data Flow
  Description:
     The user selected activity which is being sent to be calculated.
  Location:
     Manage Activities (3)
      Source: Select Activity ( Process )
      Dest: Calculate (Process)
     Calculate (3.6)
      Source:*** Not on Diagram ***
      Dest: Get Activity Breakdown (Process)
  Date Last Altered: 11/24/2002 Date Created: 11/24/2002
Calculate-Variables
                     Data Flow
  Description:
     The specific data required for point calculations that are taken from
     activities.
  Location:
     Calculate (3.6)
      Source: Get Activity Breakdown (Process)
      Dest: Calculate Points (Process)
  Date Last Altered: 11/24/2002 Date Created: 11/24/2002
                         Data Flow
Duration
  Description:
     The amount of time spent, in hours and minutes.
  Location:
     Manage Activities (3)
      Source:Enter Date and Duration (Process)
      Dest: Calculate (Process)
     Calculate (3.6)
      Source:*** Not on Diagram ***
      Dest: Calculate Points (Process)
  Date Last Altered: 11/24/2002 Date Created: 11/24/2002
  ______
Points
                        Data Flow
  Description:
     The calculated points the member recieves towards retirement based on
     the activities/duties performed.
  Location:
     Manage Activities (3)
      Source: Calculate (Process)
      Dest: Database Interface (Source/Sink)
```

Calculate ( 3.6 )
Source:Calculate Points ( Process )
Dest: \*\*\* Not on Diagram \*\*\*
Date Last Altered:11/24/2002 Date Created:11/24/2002

\_\_\_\_\_

Add/Edit **Process** Description: Allows the user to add or edit members and member information into the database. Process #: 6.1 **Process Description:** Takes the inputted user updates and sends it to Relay Info which will send it on to the database interface. Location: Manage Profiles (6) Input Flows: Member-Data Return-Data Output Flows: Update-Data Query-Data Date Last Altered: 10/28/2002 Date Created: 10/28/2002 Authenticate **Process** Description: Secures the system from entry from unwanted users. Process #: 5 Process Description: Takes the user entered log in data and sends the password on to be verified and sends the user's initials to the database. A confirmation is then sent back to the user. Location: level 1 (0) Input Flows: Return-Password Login-Data Output Flows: Request-Password Date: 10/28/2002 Project: FNA Time: 2:30 AM Detailed Listing -- by Type All Entries -- Data Flow Diagrams

Authentication-Confirmation

```
Initials
     Date Last Altered: 10/28/2002 Date Created: 10/28/2002
     ______
  Calculate
                             Process
     Description:
       Tallies the points in which the members receive for various
       activities/duties performed.
     Process #: 2.5
     Process Description:
       Takes the inputted activity/duty, by using the guidelines the comptroller
       has designed, it will calculate the points the member receives.
     Location:
       Manage Activities (2)
         Input Flows:
           Activity-Selection
           Date-and-Duration
           Member-Data
         Output Flows:
           Date-and-Duration
           Activity
           Points
           Member-Name
     Date Last Altered: 10/28/2002 Date Created: 10/28/2002
  Calculating for Reports
                                  Process
     Description:
       Determines which members have met the requirements for retirement
     Process #: 3.3
     Process Description:
       Takes the calculations for all the activities and duties and then
Date: 10/28/2002
                       Project: FNA
Time: 2:30 AM
               Detailed Listing -- by Type
              All Entries -- Data Flow Diagrams
```

determines whether or not the members meet the retirement benefits.

Location:

Generate Reports (3)

Input Flows:

**Data-for-Calculations** 

Output Flows:

Calculation-Results

Date Last Altered: 10/28/2002 Date Created: 10/28/2002

```
Check Password
                                   Process
      Description:
        Verifies the user password to allow access to the system.
      Process #: 5.2
      Process Description:
        Takes in the user entered password, sends it to be authenticated and
        then sends the user confirmation on the successful or failed log in
        attempt.
      Location:
        Authenticate (5)
          Input Flows:
            Return-Password
            Password
          Output Flows:
            Request-Password
            Authentication-Confirmation
      Date Last Altered: 10/28/2002 Date Created: 10/28/2002
   Choose Location
                                   Process
      Description:
        Allows the user to enter or select the location of an activity and store it in
        the database.
      Process #: 2.1
Date: 10/28/2002
                         Project: FNA
Time: 2:30 AM
                Detailed Listing -- by Type
               All Entries -- Data Flow Diagrams
     Process Description:
        Takes the user selected/entered location and stores it in the database
        and then displays that information back to the user.
     Location:
        Manage Activities (2)
          Input Flows:
            Location-Selection
          Output Flows:
            Location
            Location
      Date Last Altered: 10/28/2002 Date Created: 10/28/2002
   Choose Name
                                  Process
      Description:
```

Allows the user to choose a member name to record duty data in the

```
Process #: 1.1
      Process Description:
        The user selects a name and the name is displayed to the user and the
        information is updated in the database.
      Location:
        Manage Duties (1)
          Input Flows:
            Name-Selection
            Return-Names
          Output Flows:
            Member-Name
            Ouery-Names
      Date Last Altered: 10/28/2002 Date Created: 10/28/2002
Date: 10/28/2002
                        Project: FNA
Time: 2:30 AM
               Detailed Listing -- by Type
               All Entries -- Data Flow Diagrams
  Display Info
                                Process
     Description:
        Displays the member names chosen by the user along with all other
        relevant information.
     Process #: 1.2
     Process Description:
        Takes the member name which has been selected by the user and
        retrieves all corresponding data from the database and displays it.
     Location:
        Manage Duties (1)
          Input Flows:
            New-Duty-Data
            Member-Name
            Return-Member-Info
          Output Flows:
            Display-Member-Data
            Query-Member-Info
     Date Last Altered: 10/28/2002 Date Created: 10/28/2002
  Display Report
                                 Process
     Description:
        Displays the information for report the user has selected.
      Process #: 3.2
     Process Description:
```

database.

```
Displays the information for one of the 5 main reports.
      Location:
        Generate Reports (3)
          Input Flows:
            Display-Report
            Archive-Data
            Query-Results
            Calculation-Results
Date: 10/28/2002
                         Project: FNA
Time: 2:30 AM
                Detailed Listing -- by Type
               All Entries -- Data Flow Diagrams
          Output Flows:
            Report
            Request-Archive
            Query
            Data-for-Calculations
      Date Last Altered: 10/28/2002 Date Created: 10/28/2002
   Enter Date And Duration
                                      Process
      Description:
        Stores inputted Date and Duration as objects to be entered into the
        database and also used for calculations.
      Process #: 2.3
      Process Description:
        User enters the date and duration, they are processed through Calculate
        and then stored into the database.
      Location:
        Manage Activities (2)
          Input Flows:
            Entered-Date-and-Duration
          Output Flows:
            Date-and-Duration
      Date Last Altered: 10/28/2002 Date Created: 10/28/2002
   Enter Duty Info
                                  Process
      Description:
        Takes the inputted duty data and stores it into the database.
      Process #: 1.3
      Process Description:
        User enters all duty data through the screen interface and as entered,
        the display will refresh and show the new data. When the user is done,
```

the data is committed to the database.

Date: 10/28/2002 Project: FNA

Time: 2:30 AM

Detailed Listing -- by Type All Entries -- Data Flow Diagrams

Location: Manage Duties (1) Input Flows: Enter-Duty-Data Output Flows: New-Duty-Data Commit-Data Date Last Altered: 10/28/2002 Date Created: 10/28/2002 \_\_\_\_\_\_ Generate Reports Process Description: Allows the user to choose from five different query types from the database, this includes current information and archived data. Process #: 3 **Process Description:** Takes in a query or archive request from the user and returns the report from the database or storage device. Notes: The five types of queries are: annual report, individual summary, individual detailed, squad summary and squad detailed. Location: level 1 (0) Input Flows: Report-Query Request-Archived-Info Archive-Data **Query-Results** Output Flows: Report Request-Archive Query Date Last Altered: 10/28/2002 Date Created: 10/28/2002

Date: 10/28/2002 Project: FNA

Time: 2:30 AM

Detailed Listing -- by Type All Entries -- Data Flow Diagrams

```
Handle Archiving
                                   Process
      Description:
        Retrieves data to be archived from the database
      Process #· 42
      Process Description:
        Takes the inputted archive request and retrieves the data from the
        database and returns it to be sent to the storage device.
      Location:
        Manage Archive (4)
          Input Flows:
            Archiving-Request
          Output Flows:
            Data-Request
            Archiving-Data
      Date Last Altered: 10/28/2002 Date Created: 10/28/2002
   Manage Activities
                                   Process
      Description:
        Stores activity information in the database.
      Process #: 2
      Process Description:
        Takes the activities information as inputted by the user and stores them
        into the database.
      Location:
        level 1 (0)
          Input Flows:
            Activity-Data
            Update-Confirmation
          Output Flows:
            Activity-Log
            Activity-Update
Date: 10/28/2002
                         Project: FNA
Time: 2:30 AM
                Detailed Listing -- by Type
               All Entries -- Data Flow Diagrams
```

Date Last Altered: 10/28/2002 Date Created: 10/28/2002

-----

Manage Archive

**Process** 

Description:

Archives data from database to a specific storage device

```
Process #: 4
      Process Description:
        Retrieves the requested data from the database as specified by the user
        and stores to a storage device.
      Location:
        level 1 (0)
          Input Flows:
            Archiving-Request
            Request-Archive
            Archive-Data
            Archive-Data
          Output Flows:
            Archive-Data
            Data-Request
            Archiving-Data
            Data-Request
      Date Last Altered: 10/28/2002 Date Created: 10/28/2002
   Manage Duties
                                  Process
      Description:
        Stores Duty information entered by the user in the database.
      Process #: 1
      Process Description:
        Takes the Duty information as inputted by the user and stores them
        into the database.
     Location:
        level 1 (0)
Date: 10/28/2002
                        Project: FNA
Time: 2:30 AM
                Detailed Listing -- by Type
               All Entries -- Data Flow Diagrams
          Input Flows:
            Duty-Data
            Update-Confirmation
          Output Flows:
            Duty-Log
            Duty-Update
      Date Last Altered: 10/28/2002 Date Created: 10/28/2002
   Manage Profiles
                                  Process
      Description:
        Allows the addition, editing, deletion and viewing of member profiles.
      Process #: 6
```

```
Process Description:
        Any changes the user may need to make are modified in the database.
      Location:
        level 1 (0)
          Input Flows:
            Profile-Updates
            Profile-Data
          Output Flows:
            Profile-Information
            Updated-Profile-Data
      Date Last Altered: 10/28/2002 Date Created: 10/28/2002
   Manage Storage Device
                                      Process
      Description:
        Both takes the data to be archived and transfers it to the storage device,
        and retrieves the storage device for reports.
      Process #: 4.1
      Process Description:
        Takes the requested archive information from Generate Reports and
        retrieves the data from the storage device or takes the archiving data
Date: 10/28/2002
                         Project: FNA
Time: 2:30 AM
                Detailed Listing -- by Type
               All Entries -- Data Flow Diagrams
        from 4.2 and stores it in the storage device.
      Location:
        Manage Archive (4)
          Input Flows:
            Request-Archive
            Archive-Data
            Archiving-Data
          Output Flows:
            Archive-Data
            Data-Request
            Archive-Data
      Date Last Altered: 10/28/2002 Date Created: 10/28/2002
   Process Login Data
                                   Process
      Description:
        Separates the log in data into initials and password.
      Process #: 5.1
      Process Description:
        Takes the log in information entered by the user and sends the initials to
```

```
be stored in the database and the password to be verified.
     Location:
        Authenticate (5)
          Input Flows:
            Login-Data
          Output Flows:
            Initials
            Password
      Date Last Altered: 10/28/2002 Date Created: 10/28/2002
  Relay Info
                               Process
     Description:
        Transfers the requested member information to the process in which it is
        needed.
Date: 10/28/2002
                        Project: FNA
Time: 2:30 AM
               Detailed Listing -- by Type
               All Entries -- Data Flow Diagrams
     Process #: 6.2
     Process Description:
        It can 1) relay member information to be viewed to user. 2) Allow
        member data in the database to be added or edited or 3) Allow member
        data stored in the database to be removed.
     Location:
        Manage Profiles (6)
          Input Flows:
            Viewing-Request
            Query-Members
            Delete-Request
            Update-Data
            Query-Data
            Return-Data
          Output Flows:
            Returned-Member-Data
            Return-Data
            Request-Data
            Profile-Information
      Date Last Altered: 10/28/2002 Date Created: 10/28/2002
  Remove
                               Process
     Description:
        Allows the user to remove a member and their corresponding member
        information from the database.
```

```
Process #: 6.3
      Process Description:
        Takes the remove request made by the user and matches it with the
        database information and removes all relevant information.
      Location:
        Manage Profiles (6)
          Input Flows:
            Remove-Request
            Returned-Member-Data
          Output Flows:
            Query-Members
Date: 10/28/2002
                        Project: FNA
Time: 2:30 AM
                Detailed Listing -- by Type
               All Entries -- Data Flow Diagrams
            Delete-Request
      Date Last Altered: 10/28/2002 Date Created: 10/28/2002
   Select Activity
                                Process
      Description:
        Takes activity selected by the user and sends it to be calculated which is
        process 2.5
      Process #: 2.2
      Location:
        Manage Activities (2)
          Input Flows:
            Selected-Activity
          Output Flows:
            Activities
            Activity-Selection
      Date Last Altered: 10/28/2002 Date Created: 10/28/2002
   Select Form
                                Process
      Description:
        Allows the user to select one of the 5 types of forms.
      Process #: 3.1
      Process Description:
        Takes the type of report the user wants to view and sends it on to be
        processed by display reports.
      Location:
        Generate Reports (3)
          Input Flows:
            Request-Archived-Info
```

Report-Query Output Flows: Display-Report

Date: 10/28/2002 Project: FNA

Time: 2:30 AM

Detailed Listing -- by Type All Entries -- Data Flow Diagrams

Date Last Altered: 10/28/2002 Date Created: 10/28/2002 Select Members Process Description: Allows the user to select the members who attended a certain activity. Process #: 2.4 **Process Description:** The user inputs the names of members who were in attendance and then sends that information to be calculated. Location: Manage Activities (2) Input Flows: Member-Selection Output Flows: Member-Display Member-Data Date Last Altered: 10/28/2002 Date Created: 10/28/2002 Access DBMS File Description: The Microsoft Access Database in which all Member/Activity/Duty data be stored.

will

Location: level 1 (0) Input Flows: **Duty-Update** Activity-Update Query Data-Request Updated-Profile-Data **Initials Initials** Output Flows: **Update-Confirmation** Query-Results

Date: 10/28/2002 Project: FNA

Time: 2:30 AM

Detailed Listing -- by Type All Entries -- Data Flow Diagrams

\_\_\_\_\_

Archive-Data
Profile-Data

**Update-Confirmation** 

• • •

## File and Data Cross Reference

ActivityDay Entered-Date-and-Duration Manage Activities (3) Date-and-Duration Manage Activities (3) Date Manage Activities (3)	) Data Flow ) ata Flow
ActivityMonth	Data Element
Entered-Date-and-Duration	
Manage Activities (3) Date-and-Duration Manage Activities (3)	Data Flow
•	ata Flow
Manage Activities (3)	)
ActivityYear Entered-Date-and-Duration Manage Activities (3) Date-and-Duration Manage Activities (3)	) Data Flow
•	ata Flow
Manage Activities (3)	)
Age Da	ata Element
Member-Data	Data Flow
Manage Activities (3)	)
Manage Profiles (2) Update-Data Manage Profiles (2)	Data Flow
Return-Data	Data Flow
Manage Profiles (2)	
Manage Profiles (2) Request-Data	Data Flow  Data Flow
Manage Profiles (2) Request-Data Manage Profiles (2)	
Manage Profiles (2) Request-Data Manage Profiles (2) Updated-Profile-Data level 1 (0)	Data Flow
Manage Profiles (2) Request-Data Manage Profiles (2) Updated-Profile-Data level 1 (0) Manage Profiles (2)	Data Flow  Data Flow
Manage Profiles (2) Request-Data Manage Profiles (2) Updated-Profile-Data level 1 (0) Manage Profiles (2) File> Access 1	Data Flow  Data Flow  DBMS
Manage Profiles (2) Request-Data Manage Profiles (2) Updated-Profile-Data level 1 (0) Manage Profiles (2) File> Access 1 Profile-Data	Data Flow  Data Flow
Manage Profiles (2) Request-Data Manage Profiles (2) Updated-Profile-Data level 1 (0) Manage Profiles (2) File> Access Profile-Data level 1 (0) Manage Profiles (2)	Data Flow  Data Flow  DBMS
Manage Profiles (2) Request-Data Manage Profiles (2) Updated-Profile-Data level 1 (0) Manage Profiles (2) File> Access 1 Profile-Data level 1 (0)	Data Flow  Data Flow  DBMS  Data Flow

Manage Profiles (2)	
Profile-Information	Data Flow
level 1 (0)	
Manage Profiles (2)	
Activity-Update	Data Flow
level 1 (0)	
Manage Activities (3)	
File> Access D	BMS
Update-Confirmation	Data Flov
level 1 (0)	Data 1 10
Manage Activities (3)	
File> Access D	DMC
5	Data Flow
level 1 (0)	
Manage Activities (3)	D ( El
Activity-Log	Data Flow
level 1 (0)	
Manage Activities (3)	
Archiving-Request	Data Flow
level 1 ( 0 )	
Manage Archive (6)	
Archiving-Data	Data Flow
level 1 ( 0 )	
Manage Archive (6)	
Data-Request	Data Flow
level 1 (0)	
Manage Archive (6)	
File> Access D	BMS
Archive-Data	Data Flow
level 1 ( 0 )	
Generate Reports (5)	
Manage Archive (6)	
File> Access D	BMS
Display Report (5.2)	Bivis
Request-Archive	Data Flow
level 1 (0)	Data 1 low
Generate Reports (5)	
Manage Archive (6)	
•	
Display Report (5.2)	Data Flory
Display-Report	Data Flow
Generate Reports (5)	
Display Report (5.2)	D ( E1
Query-Results	Data Flow
level 1 (0)	
Generate Reports (5)	D) (C
File> Access D	BMS

## Display Report (5.2)

CallsPerMonth	Data Element
Duty-Data	Data Flow
level 1 (0)	
Manage Duties (4)	
Duty-Log	Data Flow
level 1 ( 0 )	
Manage Duties (4)	
Return-Member-Info	Data Flow
Manage Duties (4)	<b>Duit</b> 110 W
Duty-Update	Data Flow
level 1 (0)	Data 110 W
Manage Duties (4)	
Duty-Update-Confirmation	n Data Flow
Manage Duties (4)	Data 110W
Commit-Data	Data Flow
Manage Duties (4)	Data 1 low
Enter-Duty-Data	Data Flow
Manage Duties (4)	Data 1 low
New-Duty-Data	Data Flow
Manage Duties (4)	Data 110W
Archiving-Request	Data Flow
level 1 (0)	Data I low
Manage Archive (6)	
Archiving-Data	Data Flow
level 1 (0)	Data Flow
Manage Archive (6)	
Data-Request	Data Flow
level 1 (0)	Data Flow
Manage Archive (6)	
File> Access	DDMC
Archive-Data	Data Flow
	Data Flow
level 1 (0)	
Generate Reports (5)	
Manage Archive (6)	DDMC
File> Access	DBMS
Display Report (5.2)	D ( E1
Request-Archive	Data Flow
level 1 (0)	
Generate Reports (5)	
Manage Archive (6)	
Display Report (5.2)	D . El
Display-Report	Data Flow
Generate Reports (5)	
Display Report (5.2)	

Query-Results	Data Flow
level 1 ( 0 )	
Generate Reports (5	)
1 \	SDBMS
Display Report (5.2	
	Data Element
Member-Data	Data Flow
Manage Activities (3	
Manage Profiles (2)	
Update-Data	Data Flow
Manage Profiles (2)	
Return-Data	Data Flow
Manage Profiles (2)	
Request-Data	Data Flow
Manage Profiles (2)	
Updated-Profile-Data	Data Flow
level 1 (0)	Data I low
Manage Profiles (2)	
	s DBMS
Profile-Data	Data Flow
level 1 (0)	Data I low
Manage Profiles (2)	
<u> </u>	s DBMS
Returned-Member-Data	Data Flow
Manage Profiles (2)	
Profile-Information	Data Flow
level 1 (0)	2 444 1 10 11
Manage Profiles (2)	1
Activity-Update	Data Flow
level 1 (0)	
Manage Activities (3	3)
	s DBMS
<b>Update-Confirmation</b>	Data Flow
level 1 ( 0 )	
Manage Activities (3	3)
<u> </u>	s DBMS
Activity-Data	Data Flow
level 1 ( 0 )	
Manage Activities (3	3)
Activity-Log	Data Flow
level 1 ( 0 )	
Manage Activities (3	3)
Archiving-Request	Data Flow
level $1(0)$	
Manage Archive (6)	)
Archiving-Data	Data Flow

```
level 1 (0)
      Manage Archive (6)
  Data-Request
                            Data Flow
      level 1 (0)
      Manage Archive (6)
      File -->
                   Access DBMS
  Archive-Data
                            Data Flow
      level 1 (0)
      Generate Reports (5)
      Manage Archive (6)
      File -->
                   Access DBMS
      Display Report (5.2)
  Request-Archive
                             Data Flow
      level 1 (0)
      Generate Reports (5)
      Manage Archive (6)
      Display Report (5.2)
  Display-Report
                            Data Flow
      Generate Reports (5)
      Display Report (5.2)
  Query-Results
                            Data Flow
      level 1 (0)
      Generate Reports (5)
      File -->
                   Access DBMS
      Display Report (5.2)
                            Data Element
Comments
                            Data Flow
  Activity-Update
      level 1 (0)
      Manage Activities (3)
      File -->
                   Access DBMS
DOBDay
                            Data Element
  Member-Data
                             Data Flow
      Manage Activities (3)
      Manage Profiles (2)
  Update-Data
                            Data Flow
      Manage Profiles (2)
  Return-Data
                            Data Flow
      Manage Profiles (2)
  Request-Data
                            Data Flow
      Manage Profiles (2)
  Updated-Profile-Data
                               Data Flow
      level 1 (0)
      Manage Profiles (2)
      File -->
                   Access DBMS
```

**Data Flow** Profile-Data level 1 (0) Manage Profiles (2) File --> **Access DBMS** Data Flow Returned-Member-Data Manage Profiles (2) Profile-Information Data Flow level 1 (0) Manage Profiles (2) Activity-Update Data Flow level 1 (0) Manage Activities (3) File --> **Access DBMS Update-Confirmation** Data Flow level 1 (0) Manage Activities (3) File --> Access DBMS Data Flow Activity-Data level 1 (0) Manage Activities (3) Data Flow Activity-Log level 1 (0) Manage Activities (3) Archiving-Request Data Flow level 1 (0) Manage Archive (6) Archiving-Data Data Flow level 1 (0) Manage Archive (6) Data-Request Data Flow level 1 (0) Manage Archive (6) File --> Access DBMS Archive-Data Data Flow level 1 (0) Generate Reports (5) Manage Archive (6) File --> Access DBMS Display Report (5.2) **Data Flow** Request-Archive level 1 (0) Generate Reports (5) Manage Archive (6) Display Report (5.2) Display-Report Data Flow Generate Reports (5)

```
Display Report (5.2)
   Query-Results
                             Data Flow
       level 1 (0)
       Generate Reports (5)
                    Access DBMS
       File -->
       Display Report (5.2)
DOBMonth
                             Data Element
                              Data Flow
   Member-Data
       Manage Activities (3)
       Manage Profiles (2)
   Update-Data
                             Data Flow
       Manage Profiles (2)
   Return-Data
                            Data Flow
       Manage Profiles (2)
   Request-Data
                             Data Flow
       Manage Profiles (2)
   Updated-Profile-Data
                               Data Flow
       level 1 (0)
       Manage Profiles (2)
       File -->
                    Access DBMS
   Profile-Data
                           Data Flow
       level 1 (0)
       Manage Profiles (2)
       File -->
                    Access DBMS
   Returned-Member-Data
                                  Data Flow
       Manage Profiles (2)
   Profile-Information
                              Data Flow
       level 1 (0)
       Manage Profiles (2)
                             Data Flow
   Activity-Update
       level 1 (0)
       Manage Activities (3)
       File -->
                    Access DBMS
   Update-Confirmation
                                Data Flow
       level 1 (0)
       Manage Activities (3)
       File -->
                    Access DBMS
                            Data Flow
   Activity-Data
       level 1 (0)
       Manage Activities (3)
   Activity-Log
                            Data Flow
       level 1 (0)
       Manage Activities (3)
   Archiving-Request
                               Data Flow
      level 1 (0)
```

```
Manage Archive (6)
  Archiving-Data
                             Data Flow
      level 1 (0)
      Manage Archive (6)
                            Data Flow
  Data-Request
      level 1 (0)
      Manage Archive (6)
                   Access DBMS
      File -->
                            Data Flow
  Archive-Data
      level 1 (0)
      Generate Reports (5)
      Manage Archive (6)
      File -->
                   Access DBMS
      Display Report (5.2)
  Request-Archive
                              Data Flow
      level 1 (0)
      Generate Reports (5)
      Manage Archive (6)
      Display Report (5.2)
  Display-Report
                             Data Flow
      Generate Reports (5)
      Display Report (5.2)
  Query-Results
                             Data Flow
      level 1 (0)
      Generate Reports (5)
                   Access DBMS
      File -->
      Display Report (5.2)
DOBYear
                            Data Element
  Member-Data
                             Data Flow
      Manage Activities (3)
      Manage Profiles (2)
  Update-Data
                            Data Flow
      Manage Profiles (2)
  Return-Data
                            Data Flow
      Manage Profiles (2)
                            Data Flow
  Request-Data
      Manage Profiles (2)
  Updated-Profile-Data
                               Data Flow
      level 1 (0)
      Manage Profiles (2)
      File -->
                   Access DBMS
  Profile-Data
                           Data Flow
      level 1 (0)
      Manage Profiles (2)
      File -->
                   Access DBMS
```

**Data Flow** Returned-Member-Data Manage Profiles (2) Profile-Information Data Flow level 1 (0) Manage Profiles (2) Activity-Update Data Flow level 1 (0) Manage Activities (3) File --> Access DBMS **Update-Confirmation** Data Flow level 1 (0) Manage Activities (3) File --> **Access DBMS** Activity-Data Data Flow level 1 (0) Manage Activities (3) Data Flow Activity-Log level 1 (0) Manage Activities (3) Archiving-Request Data Flow level 1 (0) Manage Archive (6) **Data Flow** Archiving-Data level 1 (0) Manage Archive (6) Data Flow Data-Request level 1 (0) Manage Archive (6) File --> **Access DBMS** Archive-Data Data Flow level 1 (0) Generate Reports (5) Manage Archive (6) File --> **Access DBMS** Display Report (5.2) Request-Archive **Data Flow** level 1 (0) Generate Reports (5) Manage Archive (6) Display Report (5.2) Display-Report Data Flow Generate Reports (5) Display Report (5.2) **Query-Results** Data Flow level 1 (0) Generate Reports (5)

## File --> Access DBMS Display Report (5.2)

DutyDay Data Element Duty-Data Data Flow

level 1 (0)

Manage Duties (4)

Duty-Log Data Flow

level 1 (0)

Manage Duties (4)

Return-Member-Info Data Flow

Manage Duties (4)

Duty-Update Data Flow

level 1 (0)

Manage Duties (4)

Duty-Update-Confirmation Data Flow

Manage Duties (4)

Commit-Data Data Flow

Manage Duties (4)

Enter-Duty-Data Data Flow

Manage Duties (4)

New-Duty-Data Data Flow

Manage Duties (4)

Archiving-Request Data Flow

level 1 (0)

Manage Archive (6)

Archiving-Data Data Flow

level 1 (0)

Manage Archive (6)

Data-Request Data Flow

level 1 (0)

Manage Archive (6)

File --> Access DBMS

Archive-Data Data Flow

level 1 (0)

Generate Reports (5)

Manage Archive (6)

File --> Access DBMS

Display Report (5.2)

Request-Archive Data Flow

level 1 (0)

Generate Reports (5)

Manage Archive (6)

Display Report (5.2)

Display-Report Data Flow

Generate Reports (5)

Display Report (5.2) Query-Results Data Flow level 1 (0) Generate Reports (5) Access DBMS File --> Display Report (5.2) **DutyHours** Data Element Data Flow Duty-Data level 1 (0) Manage Duties (4) Data Flow Duty-Log level 1 (0) Manage Duties (4) Return-Member-Info Data Flow Manage Duties (4) Data Flow Duty-Update level 1 (0) Manage Duties (4) **Duty-Update-Confirmation** Data Flow Manage Duties (4) Commit-Data **Data Flow** Manage Duties (4) Enter-Duty-Data Data Flow Manage Duties (4) Data Flow New-Duty-Data Manage Duties (4) Archiving-Request Data Flow level 1 (0) Manage Archive (6) Data Flow Archiving-Data level 1 (0) Manage Archive (6) Data-Request Data Flow level 1 (0) Manage Archive (6) File --> **Access DBMS** Archive-Data Data Flow level 1 (0) Generate Reports (5) Manage Archive (6) File --> Access DBMS Display Report (5.2) Request-Archive Data Flow level 1 (0) Generate Reports (5)

```
Manage Archive (6)
      Display Report (5.2)
  Display-Report
                             Data Flow
      Generate Reports (5)
      Display Report (5.2)
   Query-Results
                             Data Flow
      level 1 (0)
      Generate Reports (5)
      File -->
                   Access DBMS
      Display Report (5.2)
                           Data Element
DutyMins
  Duty-Data
                           Data Flow
      level 1 (0)
      Manage Duties (4)
  Duty-Log
                           Data Flow
      level 1 (0)
      Manage Duties (4)
   Return-Member-Info
                                Data Flow
      Manage Duties (4)
  Duty-Update
                            Data Flow
      level 1 (0)
      Manage Duties (4)
   Duty-Update-Confirmation
                                  Data Flow
      Manage Duties (4)
                             Data Flow
  Commit-Data
      Manage Duties (4)
   Enter-Duty-Data
                             Data Flow
      Manage Duties (4)
  New-Duty-Data
                              Data Flow
      Manage Duties (4)
                              Data Flow
   Archiving-Request
      level 1 (0)
      Manage Archive (6)
   Archiving-Data
                             Data Flow
      level 1 (0)
      Manage Archive (6)
  Data-Request
                            Data Flow
      level 1 (0)
      Manage Archive (6)
      File -->
                   Access DBMS
   Archive-Data
                            Data Flow
      level 1 (0)
      Generate Reports (5)
      Manage Archive (6)
      File -->
                   Access DBMS
```

```
Display Report (5.2)
  Request-Archive
                              Data Flow
      level 1 (0)
      Generate Reports (5)
      Manage Archive (6)
      Display Report (5.2)
   Display-Report
                             Data Flow
      Generate Reports (5)
      Display Report (5.2)
   Query-Results
                            Data Flow
      level 1 (0)
      Generate Reports (5)
      File -->
                   Access DBMS
      Display Report (5.2)
DutyMonth
                            Data Element
                           Data Flow
  Duty-Data
      level 1 (0)
      Manage Duties (4)
  Duty-Log
                           Data Flow
      level 1 (0)
      Manage Duties (4)
   Return-Member-Info
                                Data Flow
      Manage Duties (4)
  Duty-Update
                            Data Flow
      level 1 (0)
      Manage Duties (4)
  Duty-Update-Confirmation
                                  Data Flow
      Manage Duties (4)
  Commit-Data
                             Data Flow
      Manage Duties (4)
                             Data Flow
   Enter-Duty-Data
      Manage Duties (4)
  New-Duty-Data
                              Data Flow
      Manage Duties (4)
   Archiving-Request
                              Data Flow
      level 1 (0)
      Manage Archive (6)
                             Data Flow
   Archiving-Data
      level 1 (0)
      Manage Archive (6)
   Data-Request
                            Data Flow
      level 1 (0)
      Manage Archive (6)
      File -->
                   Access DBMS
                            Data Flow
   Archive-Data
```

```
level 1 (0)
      Generate Reports (5)
      Manage Archive (6)
      File -->
                   Access DBMS
      Display Report (5.2)
  Request-Archive
                             Data Flow
      level 1 (0)
      Generate Reports (5)
      Manage Archive (6)
      Display Report (5.2)
                             Data Flow
  Display-Report
      Generate Reports (5)
      Display Report (5.2)
  Query-Results
                            Data Flow
      level 1 (0)
      Generate Reports (5)
      File -->
                   Access DBMS
      Display Report (5.2)
                            Data Element
DutyName
                           Data Flow
  Duty-Data
      level 1 (0)
      Manage Duties (4)
                           Data Flow
  Duty-Log
      level 1 (0)
      Manage Duties (4)
  Return-Member-Info
                                Data Flow
      Manage Duties (4)
  Duty-Update
                            Data Flow
      level 1 (0)
      Manage Duties (4)
                                  Data Flow
  Duty-Update-Confirmation
      Manage Duties (4)
  Commit-Data
                             Data Flow
      Manage Duties (4)
                             Data Flow
  Enter-Duty-Data
      Manage Duties (4)
  New-Duty-Data
                              Data Flow
      Manage Duties (4)
  Archiving-Request
                              Data Flow
      level 1 (0)
      Manage Archive (6)
  Archiving-Data
                             Data Flow
      level 1 (0)
      Manage Archive (6)
                            Data Flow
  Data-Request
```

```
level 1 (0)
      Manage Archive (6)
      File -->
                   Access DBMS
   Archive-Data
                            Data Flow
      level 1 (0)
      Generate Reports (5)
      Manage Archive (6)
      File -->
                   Access DBMS
      Display Report (5.2)
   Request-Archive
                              Data Flow
      level 1 (0)
      Generate Reports (5)
      Manage Archive (6)
      Display Report (5.2)
  Display-Report
                             Data Flow
      Generate Reports (5)
      Display Report (5.2)
   Query-Results
                             Data Flow
      level 1 (0)
      Generate Reports (5)
                   Access DBMS
      File -->
      Display Report (5.2)
DutyYear
                           Data Element
  Duty-Data
                           Data Flow
      level 1 (0)
      Manage Duties (4)
                           Data Flow
  Duty-Log
      level 1 (0)
      Manage Duties (4)
  Return-Member-Info
                                Data Flow
      Manage Duties (4)
  Duty-Update
                            Data Flow
      level 1 (0)
      Manage Duties (4)
   Duty-Update-Confirmation
                                  Data Flow
      Manage Duties (4)
  Commit-Data
                             Data Flow
      Manage Duties (4)
                             Data Flow
   Enter-Duty-Data
      Manage Duties (4)
   New-Duty-Data
                              Data Flow
      Manage Duties (4)
   Archiving-Request
                              Data Flow
      level 1 (0)
      Manage Archive (6)
```

Archiving-Data	Data Flow
level 1 ( 0 )	
Manage Archive (6)	
Data-Request	Data Flow
level 1 (0)	
Manage Archive (6)	
File> Access	DBMS
Archive-Data	Data Flow
level 1 ( 0 )	
Generate Reports (5)	
Manage Archive (6)	
File> Access	DBMS
Display Report (5.2)	
Request-Archive	Data Flow
level 1 (0)	
Generate Reports (5)	
Manage Archive (6)	
Display Report (5.2)	
Display-Report	Data Flow
Generate Reports (5)	
Display Report (5.2)	
Query-Results	Data Flow
level 1 ( 0 )	
Generate Reports (5)	
File> Access	DBMS
Display Report (5.2)	
Fname	Data Element
Member-Data	Data Flow
Manage Activities (3	)
Manage Profiles (2)	,
Update-Data	Data Flow
Manage Profiles (2)	
Return-Data	Data Flow
Manage Profiles (2)	
Request-Data	Data Flow
Manage Profiles (2)	
Updated-Profile-Data	Data Flow
level 1 (0)	
Manage Profiles (2)	
File> Access	DBMS
Profile-Data	Data Flow
level 1 (0)	
Manage Profiles (2)	
File> Access	DBMS
Returned-Member-Data	Data Flov
Manage Profiles (2)	

Profile-Information **Data Flow** level 1 (0) Manage Profiles (2) Activity-Update Data Flow level 1 (0) Manage Activities (3) File --> Access DBMS **Update-Confirmation** Data Flow level 1 (0) Manage Activities (3) File --> **Access DBMS** Activity-Data Data Flow level 1 (0) Manage Activities (3) Activity-Log Data Flow level 1 (0) Manage Activities (3) Data Flow Archiving-Request level 1 (0) Manage Archive (6) Archiving-Data Data Flow level 1 (0) Manage Archive (6) Data-Request Data Flow level 1 (0) Manage Archive (6) File --> **Access DBMS** Archive-Data Data Flow level 1 (0) Generate Reports (5) Manage Archive (6) File --> **Access DBMS** Display Report (5.2) Request-Archive Data Flow level 1 (0) Generate Reports (5) Manage Archive (6) Display Report (5.2) Display-Report Data Flow Generate Reports (5) Display Report (5.2) Query-Results Data Flow level 1 (0) Generate Reports (5) File --> **Access DBMS** Display Report (5.2)

HomePhone Data Element Member-Data Data Flow Manage Activities (3) Manage Profiles (2) Update-Data Data Flow Manage Profiles (2) Return-Data Data Flow Manage Profiles (2) Request-Data **Data Flow** Manage Profiles (2) Updated-Profile-Data Data Flow level 1 (0) Manage Profiles (2) File --> Access DBMS Profile-Data Data Flow level 1 (0) Manage Profiles (2) File --> **Access DBMS** Data Flow Returned-Member-Data Manage Profiles (2) Profile-Information Data Flow level 1 (0) Manage Profiles (2) Activity-Update Data Flow level 1 (0) Manage Activities (3) File --> **Access DBMS Update-Confirmation** Data Flow level 1 (0) Manage Activities (3) **Access DBMS** File --> Activity-Data **Data Flow** level 1 (0) Manage Activities (3) Activity-Log Data Flow level 1 (0) Manage Activities (3) Data Flow Archiving-Request level 1 (0) Manage Archive (6) Archiving-Data Data Flow level 1 (0) Manage Archive (6) Data Flow Data-Request level 1 (0)

4/28/03 Detailed Design 106

```
Manage Archive (6)
      File -->
                    Access DBMS
   Archive-Data
                            Data Flow
      level 1 (0)
      Generate Reports (5)
      Manage Archive (6)
      File -->
                   Access DBMS
      Display Report (5.2)
   Request-Archive
                              Data Flow
      level 1 (0)
      Generate Reports (5)
      Manage Archive (6)
      Display Report (5.2)
   Display-Report
                             Data Flow
      Generate Reports (5)
      Display Report (5.2)
                             Data Flow
  Query-Results
      level 1 (0)
      Generate Reports (5)
                   Access DBMS
      File -->
      Display Report (5.2)
Hours
                          Data Element
  Duration
                          Data Flow
      Manage Activities (3)
      Calculate (3.6)
Mins
                         Data Element
  Duration
                          Data Flow
      Manage Activities (3)
      Calculate (3.6)
                           Data Element
Mname
  Member-Data
                             Data Flow
      Manage Activities (3)
      Manage Profiles (2)
  Update-Data
                            Data Flow
      Manage Profiles (2)
  Return-Data
                            Data Flow
      Manage Profiles (2)
                            Data Flow
  Request-Data
      Manage Profiles (2)
  Updated-Profile-Data
                               Data Flow
      level 1 (0)
      Manage Profiles (2)
      File -->
                    Access DBMS
```

Profile-Data **Data Flow** level 1 (0) Manage Profiles (2) File --> **Access DBMS Data Flow** Returned-Member-Data Manage Profiles (2) Profile-Information Data Flow level 1 (0) Manage Profiles (2) Activity-Update **Data Flow** level 1 (0) Manage Activities (3) File --> **Access DBMS Update-Confirmation** Data Flow level 1 (0) Manage Activities (3) File --> Access DBMS Data Flow Activity-Data level 1 (0) Manage Activities (3) Data Flow Activity-Log level 1 (0) Manage Activities (3) Archiving-Request Data Flow level 1 (0) Manage Archive (6) Data Flow Archiving-Data level 1 (0) Manage Archive (6) Data Flow Data-Request level 1 (0) Manage Archive (6) File --> Access DBMS Archive-Data Data Flow level 1 (0) Generate Reports (5) Manage Archive (6) File --> Access DBMS Display Report (5.2) Data Flow Request-Archive level 1 (0) Generate Reports (5) Manage Archive (6) Display Report (5.2) Display-Report Data Flow Generate Reports (5)

```
Display Report (5.2)
  Query-Results
                            Data Flow
      level 1 (0)
      Generate Reports (5)
      File -->
                   Access DBMS
      Display Report (5.2)
Name
                          Data Element
                           Data Flow
  Login-Data
      level 1 (0)
      Generate Reports (5)
      Authenticate (1)
   UserName
                            Data Flow
      level 1 (0)
      Authenticate (1)
  Delete-Request
                             Data Flow
      Manage Profiles (2)
   Query-Members
                              Data Flow
      Manage Profiles (2)
   Query-Data
                            Data Flow
      Manage Profiles (2)
   Remove-Request
                              Data Flow
      Manage Profiles (2)
   Viewing-Request
                              Data Flow
      Manage Profiles (2)
                               Data Flow
   Member-Selection
      Manage Activities (3)
  Name-Selection
                             Data Flow
      Manage Duties (4)
  Member-Name
                              Data Flow
      Manage Duties (4)
                             Data Flow
   Query-Names
      Manage Duties (4)
   Return-Names
                             Data Flow
      Manage Duties (4)
   Query-Member-Info
                                Data Flow
      Manage Duties (4)
                           Data Element
Password
                               Data Flow
   Request-Password
      level 1 (0)
      Generate Reports (5)
      Authenticate (1)
  Return-Password
                              Data Flow
      level 1 (0)
      Generate Reports (5)
```

SSN Data Element Member-Data Data Flow Manage Activities (3) Manage Profiles (2) Update-Data Data Flow Manage Profiles (2) Data Flow Return-Data Manage Profiles (2) **Data Flow** Request-Data Manage Profiles (2) Updated-Profile-Data Data Flow level 1 (0) Manage Profiles (2) File --> **Access DBMS** Profile-Data **Data Flow** level 1 (0) Manage Profiles (2) File --> **Access DBMS** Returned-Member-Data Data Flow Manage Profiles (2) **Data Flow** Profile-Information level 1 (0) Manage Profiles (2) Activity-Update Data Flow level 1 (0) Manage Activities (3) File --> **Access DBMS Update-Confirmation** Data Flow level 1 (0) Manage Activities (3) File --> Access DBMS Activity-Data Data Flow level 1 (0) Manage Activities (3) Data Flow Activity-Log level 1 (0) Manage Activities (3) Data Flow Archiving-Request level 1 (0) Manage Archive (6) Archiving-Data Data Flow level 1 (0)

Manage Archive (6)

```
Data Flow
  Data-Request
      level 1 (0)
      Manage Archive (6)
      File -->
                   Access DBMS
                            Data Flow
  Archive-Data
      level 1 (0)
      Generate Reports (5)
      Manage Archive (6)
      File -->
                   Access DBMS
      Display Report (5.2)
  Request-Archive
                              Data Flow
      level 1 (0)
      Generate Reports (5)
      Manage Archive (6)
      Display Report (5.2)
  Display-Report
                             Data Flow
      Generate Reports (5)
      Display Report (5.2)
  Query-Results
                             Data Flow
      level 1 (0)
      Generate Reports (5)
      File -->
                   Access DBMS
      Display Report (5.2)
State
                        Data Element
  Member-Data
                             Data Flow
      Manage Activities (3)
      Manage Profiles (2)
                            Data Flow
  Update-Data
      Manage Profiles (2)
  Return-Data
                            Data Flow
      Manage Profiles (2)
  Request-Data
                            Data Flow
      Manage Profiles (2)
  Updated-Profile-Data
                               Data Flow
      level 1 (0)
      Manage Profiles (2)
      File -->
                   Access DBMS
                           Data Flow
  Profile-Data
      level 1 (0)
      Manage Profiles (2)
      File -->
                   Access DBMS
  Returned-Member-Data
                                 Data Flow
      Manage Profiles (2)
  Profile-Information
                              Data Flow
      level 1 (0)
```

```
Manage Profiles (2)
  Activity-Update
                             Data Flow
      level 1 (0)
      Manage Activities (3)
      File -->
                    Access DBMS
   Update-Confirmation
                                Data Flow
      level 1 (0)
      Manage Activities (3)
      File -->
                    Access DBMS
   Activity-Data
                            Data Flow
      level 1 (0)
      Manage Activities (3)
   Activity-Log
                            Data Flow
      level 1 (0)
      Manage Activities (3)
   Archiving-Request
                               Data Flow
      level 1 (0)
      Manage Archive (6)
   Archiving-Data
                             Data Flow
      level 1 (0)
      Manage Archive (6)
  Data-Request
                             Data Flow
      level 1 (0)
      Manage Archive (6)
      File -->
                    Access DBMS
                            Data Flow
   Archive-Data
      level 1 (0)
      Generate Reports (5)
      Manage Archive (6)
      File -->
                    Access DBMS
      Display Report (5.2)
  Request-Archive
                              Data Flow
      level 1 (0)
      Generate Reports (5)
      Manage Archive (6)
      Display Report (5.2)
   Display-Report
                             Data Flow
      Generate Reports (5)
      Display Report (5.2)
                             Data Flow
  Query-Results
      level 1 (0)
      Generate Reports (5)
      File -->
                    Access DBMS
      Display Report (5.2)
                         Data Element
Status
```

Member-Data **Data Flow** Manage Activities (3) Manage Profiles (2) Update-Data Data Flow Manage Profiles (2) Return-Data Data Flow Manage Profiles (2) Request-Data Data Flow Manage Profiles (2) Updated-Profile-Data Data Flow level 1 (0) Manage Profiles (2) File --> **Access DBMS** Profile-Data Data Flow level 1 (0) Manage Profiles (2) File --> Access DBMS Data Flow Returned-Member-Data Manage Profiles (2) **Data Flow** Profile-Information level 1 (0) Manage Profiles (2) **Data Flow** Activity-Update level 1 (0) Manage Activities (3) File --> **Access DBMS Update-Confirmation** Data Flow level 1 (0) Manage Activities (3) File --> **Access DBMS Data Flow** Activity-Data level 1 (0) Manage Activities (3) Activity-Log Data Flow level 1 (0) Manage Activities (3) Archiving-Request Data Flow level 1 (0) Manage Archive (6) Data Flow Archiving-Data level 1 (0) Manage Archive (6) Data-Request **Data Flow** level 1 (0) Manage Archive (6) File --> Access DBMS

```
Archive-Data
                             Data Flow
      level 1 (0)
      Generate Reports (5)
      Manage Archive (6)
                    Access DBMS
      File -->
      Display Report (5.2)
   Request-Archive
                              Data Flow
      level 1 (0)
      Generate Reports (5)
      Manage Archive (6)
      Display Report (5.2)
                             Data Flow
  Display-Report
      Generate Reports (5)
      Display Report (5.2)
   Query-Results
                             Data Flow
      level 1 (0)
      Generate Reports (5)
      File -->
                    Access DBMS
      Display Report (5.2)
                         Data Element
Street
  Member-Data
                              Data Flow
      Manage Activities (3)
      Manage Profiles (2)
  Update-Data
                             Data Flow
      Manage Profiles (2)
                            Data Flow
   Return-Data
      Manage Profiles (2)
  Request-Data
                             Data Flow
      Manage Profiles (2)
  Updated-Profile-Data
                               Data Flow
      level 1 (0)
      Manage Profiles (2)
      File -->
                    Access DBMS
  Profile-Data
                           Data Flow
      level 1 (0)
      Manage Profiles (2)
      File -->
                    Access DBMS
   Returned-Member-Data
                                  Data Flow
      Manage Profiles (2)
   Profile-Information
                              Data Flow
      level 1 (0)
      Manage Profiles (2)
  Activity-Update
                             Data Flow
      level 1 (0)
      Manage Activities (3)
```

```
File -->
                   Access DBMS
  Update-Confirmation
                                Data Flow
      level 1 (0)
      Manage Activities (3)
      File -->
                   Access DBMS
  Activity-Data
                            Data Flow
      level 1 (0)
      Manage Activities (3)
                            Data Flow
  Activity-Log
      level 1 (0)
      Manage Activities (3)
                              Data Flow
  Archiving-Request
      level 1 (0)
      Manage Archive (6)
  Archiving-Data
                             Data Flow
      level 1 (0)
      Manage Archive (6)
  Data-Request
                            Data Flow
      level 1 (0)
      Manage Archive (6)
      File -->
                   Access DBMS
  Archive-Data
                            Data Flow
      level 1 (0)
      Generate Reports (5)
      Manage Archive (6)
      File -->
                   Access DBMS
      Display Report (5.2)
  Request-Archive
                              Data Flow
      level 1 (0)
      Generate Reports (5)
      Manage Archive (6)
      Display Report (5.2)
  Display-Report
                             Data Flow
      Generate Reports (5)
      Display Report (5.2)
  Query-Results
                             Data Flow
      level 1 (0)
      Generate Reports (5)
      File -->
                   Access DBMS
      Display Report (5.2)
                         Data Element
Type
  Member-Data
                             Data Flow
      Manage Activities (3)
      Manage Profiles (2)
                            Data Flow
  Update-Data
```

Manage Profiles (2) Return-Data Data Flow Manage Profiles (2) Request-Data Data Flow Manage Profiles (2) Updated-Profile-Data Data Flow level 1 (0) Manage Profiles (2) File --> Access DBMS Profile-Data Data Flow level 1 (0) Manage Profiles (2) File --> **Access DBMS** Returned-Member-Data Data Flow Manage Profiles (2) Profile-Information Data Flow level 1 (0) Manage Profiles (2) **Data Flow** Activity-Update level 1 (0) Manage Activities (3) File --> **Access DBMS Update-Confirmation** Data Flow level 1 (0) Manage Activities (3) Access DBMS File --> Activity-Data Data Flow level 1 (0) Manage Activities (3) Data Flow Activity-Log level 1 (0) Manage Activities (3) Archiving-Request Data Flow level 1 (0) Manage Archive (6) Archiving-Data Data Flow level 1 (0) Manage Archive (6) Data-Request Data Flow level 1 (0) Manage Archive (6) File --> **Access DBMS** Archive-Data Data Flow level 1 (0) Generate Reports (5) Manage Archive (6)

File --> Access DBMS Display Report (5.2) Request-Archive Data Flow level 1 (0) Generate Reports (5) Manage Archive (6) Display Report (5.2) Display-Report Data Flow Generate Reports (5) Display Report (5.2) Query-Results Data Flow level 1 (0) Generate Reports (5) File --> **Access DBMS** Display Report (5.2) **TypeDateDay** Data Element Member-Data Data Flow Manage Activities (3) Manage Profiles (2) Data Flow Update-Data Manage Profiles (2) Return-Data Data Flow Manage Profiles (2) Request-Data **Data Flow** Manage Profiles (2) Updated-Profile-Data Data Flow level 1 (0) Manage Profiles (2) Access DBMS File --> Profile-Data Data Flow level 1 (0) Manage Profiles (2) File --> **Access DBMS** Returned-Member-Data Data Flow Manage Profiles (2) Profile-Information Data Flow level 1 (0) Manage Profiles (2) Data Flow Activity-Update level 1 (0) Manage Activities (3) File --> **Access DBMS Update-Confirmation** Data Flow level 1 (0) Manage Activities (3)

```
File -->
                   Access DBMS
  Activity-Data
                            Data Flow
      level 1 (0)
      Manage Activities (3)
                            Data Flow
  Activity-Log
      level 1 (0)
      Manage Activities (3)
  Archiving-Request
                              Data Flow
      level 1 (0)
      Manage Archive (6)
                             Data Flow
  Archiving-Data
      level 1 (0)
      Manage Archive (6)
  Data-Request
                            Data Flow
      level 1 (0)
      Manage Archive (6)
      File -->
                   Access DBMS
                            Data Flow
  Archive-Data
      level 1 (0)
      Generate Reports (5)
      Manage Archive (6)
      File -->
                   Access DBMS
      Display Report (5.2)
  Request-Archive
                              Data Flow
      level 1 (0)
      Generate Reports (5)
      Manage Archive (6)
      Display Report (5.2)
  Display-Report
                             Data Flow
      Generate Reports (5)
      Display Report (5.2)
                             Data Flow
  Query-Results
      level 1 (0)
      Generate Reports (5)
      File -->
                   Access DBMS
      Display Report (5.2)
TypeDateMonth
                              Data Element
  Member-Data
                             Data Flow
      Manage Activities (3)
      Manage Profiles (2)
  Update-Data
                            Data Flow
      Manage Profiles (2)
  Return-Data
                            Data Flow
      Manage Profiles (2)
                            Data Flow
  Request-Data
```

Manage Profiles (2) Updated-Profile-Data Data Flow level 1 (0) Manage Profiles (2) File --> Access DBMS Profile-Data Data Flow level 1 (0) Manage Profiles (2) File --> Access DBMS Returned-Member-Data Data Flow Manage Profiles (2) **Profile-Information Data Flow** level 1 (0) Manage Profiles (2) Data Flow Activity-Update level 1 (0) Manage Activities (3) File --> **Access DBMS** Update-Confirmation Data Flow level 1 (0) Manage Activities (3) File --> **Access DBMS Data Flow** Activity-Data level 1 (0) Manage Activities (3) Data Flow Activity-Log level 1 (0) Manage Activities (3) Archiving-Request Data Flow level 1 (0) Manage Archive (6) Archiving-Data Data Flow level 1 (0) Manage Archive (6) Data-Request Data Flow level 1 (0) Manage Archive (6) File --> Access DBMS Data Flow Archive-Data level 1 (0) Generate Reports (5) Manage Archive (6) File --> **Access DBMS** Display Report (5.2) Request-Archive Data Flow level 1 (0)

```
Generate Reports (5)
      Manage Archive (6)
      Display Report (5.2)
  Display-Report
                             Data Flow
      Generate Reports (5)
      Display Report (5.2)
   Query-Results
                             Data Flow
      level 1 (0)
      Generate Reports (5)
      File -->
                   Access DBMS
      Display Report (5.2)
TypeDateYear
                              Data Element
  Member-Data
                              Data Flow
      Manage Activities (3)
      Manage Profiles (2)
  Update-Data
                            Data Flow
      Manage Profiles (2)
                            Data Flow
   Return-Data
      Manage Profiles (2)
                             Data Flow
  Request-Data
      Manage Profiles (2)
  Updated-Profile-Data
                               Data Flow
      level 1 (0)
      Manage Profiles (2)
                    Access DBMS
      File -->
   Profile-Data
                           Data Flow
      level 1 (0)
      Manage Profiles (2)
      File -->
                    Access DBMS
  Returned-Member-Data
                                 Data Flow
      Manage Profiles (2)
   Profile-Information
                              Data Flow
      level 1 (0)
      Manage Profiles (2)
                             Data Flow
   Activity-Update
      level 1 (0)
      Manage Activities (3)
      File -->
                    Access DBMS
                                Data Flow
  Update-Confirmation
      level 1 (0)
      Manage Activities (3)
      File -->
                    Access DBMS
  Activity-Data
                            Data Flow
      level 1 (0)
      Manage Activities (3)
```

```
Data Flow
  Activity-Log
      level 1 (0)
      Manage Activities (3)
  Archiving-Request
                              Data Flow
      level 1 (0)
      Manage Archive (6)
  Archiving-Data
                             Data Flow
      level 1 (0)
      Manage Archive (6)
  Data-Request
                            Data Flow
      level 1 (0)
      Manage Archive (6)
      File -->
                   Access DBMS
  Archive-Data
                            Data Flow
      level 1 (0)
      Generate Reports (5)
      Manage Archive (6)
      File -->
                   Access DBMS
      Display Report (5.2)
  Request-Archive
                              Data Flow
      level 1 (0)
      Generate Reports (5)
      Manage Archive (6)
      Display Report (5.2)
  Display-Report
                             Data Flow
      Generate Reports (5)
      Display Report (5.2)
  Query-Results
                             Data Flow
      level 1 (0)
      Generate Reports (5)
      File -->
                   Access DBMS
      Display Report (5.2)
WorkPhone
                             Data Element
  Member-Data
                             Data Flow
      Manage Activities (3)
      Manage Profiles (2)
  Update-Data
                            Data Flow
      Manage Profiles (2)
  Return-Data
                            Data Flow
      Manage Profiles (2)
  Request-Data
                            Data Flow
      Manage Profiles (2)
  Updated-Profile-Data
                               Data Flow
      level 1 (0)
      Manage Profiles (2)
```

File --> Access DBMS Profile-Data Data Flow level 1 (0) Manage Profiles (2) File --> Access DBMS Returned-Member-Data **Data Flow** Manage Profiles (2) **Profile-Information** Data Flow level 1 (0) Manage Profiles (2) Activity-Update **Data Flow** level 1 (0) Manage Activities (3) File --> **Access DBMS** Data Flow **Update-Confirmation** level 1 (0) Manage Activities (3)

File --> Access DBMS **Data Flow** Activity-Data level 1 (0) Manage Activities (3) Data Flow Activity-Log level 1 (0) Manage Activities (3) Archiving-Request Data Flow level 1 (0) Manage Archive (6) Archiving-Data Data Flow level 1 (0) Manage Archive (6) Data-Request Data Flow level 1 (0) Manage Archive (6) File --> Access DBMS Data Flow Archive-Data level 1 (0) Generate Reports (5) Manage Archive (6) File --> **Access DBMS** Display Report (5.2) Request-Archive Data Flow level 1 (0)

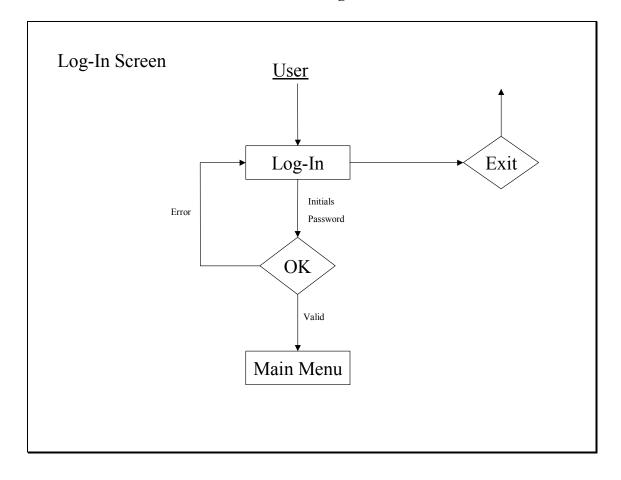
```
Generate Reports (5)
         Manage Archive (6)
         Display Report (5.2)
     Display-Report
                                Data Flow
         Generate Reports (5)
         Display Report (5.2)
     Query-Results
                               Data Flow
         level 1 (0)
         Generate Reports (5)
         File -->
                      Access DBMS
         Display Report (5.2)
                           Data Element
  Zip
     Member-Data
                                Data Flow
         Manage Activities (3)
         Manage Profiles (2)
     Update-Data
                               Data Flow
         Manage Profiles (2)
     Return-Data
                               Data Flow
         Manage Profiles (2)
                               Data Flow
     Request-Data
         Manage Profiles (2)
Date: 2/26/2003
                       Project: SWEE
                                                 Page: 34
Time: 7:51 PM
            Cross Reference Listing -- Alphabetically
                 Whole Repository
```

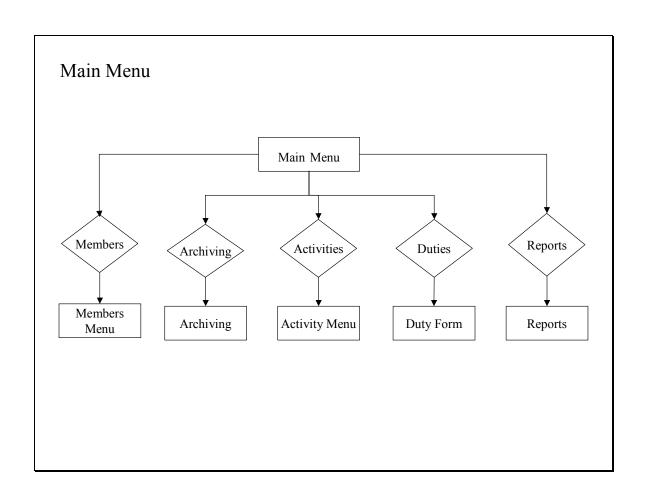
```
Updated-Profile-Data
                            Data Flow
    level 1 (0)
    Manage Profiles (2)
   File --> Access DBMS
Profile-Data
                        Data Flow
    level 1 (0)
    Manage Profiles (2)
    File -->
                 Access DBMS
Returned-Member-Data
                              Data Flow
    Manage Profiles (2)
Profile-Information
                           Data Flow
    level 1 (0)
    Manage Profiles (2)
Activity-Update
                          Data Flow
   level 1 (0)
    Manage Activities (3)
    File -->
                 Access DBMS
```

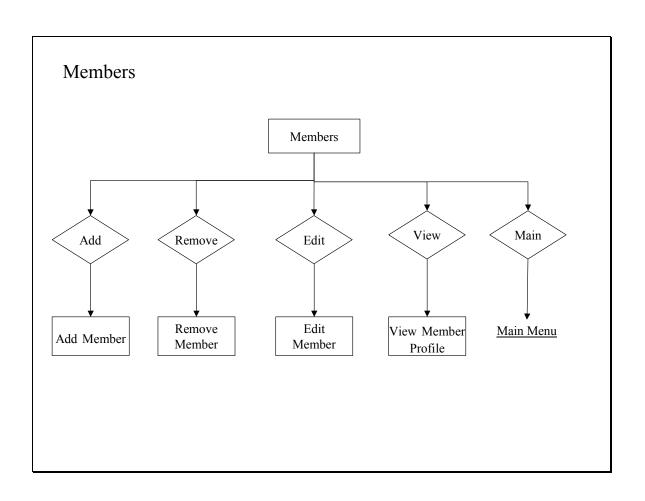
```
Update-Confirmation
                             Data Flow
   level 1 (0)
   Manage Activities (3)
   File -->
                Access DBMS
                         Data Flow
Activity-Data
   level 1 (0)
   Manage Activities (3)
Activity-Log
                         Data Flow
   level 1 (0)
   Manage Activities (3)
Archiving-Request
                            Data Flow
   level 1 (0)
   Manage Archive (6)
Archiving-Data
                          Data Flow
   level 1 (0)
   Manage Archive (6)
                         Data Flow
Data-Request
   level 1 (0)
   Manage Archive (6)
   File -->
                 Access DBMS
Archive-Data
                          Data Flow
   level 1 (0)
   Generate Reports (5)
   Manage Archive (6)
   File -->
                 Access DBMS
   Display Report (5.2)
Request-Archive
                           Data Flow
   level 1 (0)
   Generate Reports (5)
   Manage Archive (6)
   Display Report (5.2)
Display-Report
                          Data Flow
   Generate Reports (5)
   Display Report (5.2)
Query-Results
                          Data Flow
   level 1 (0)
   Generate Reports (5)
   File -->
                Access DBMS
   Display Report (5.2)
```

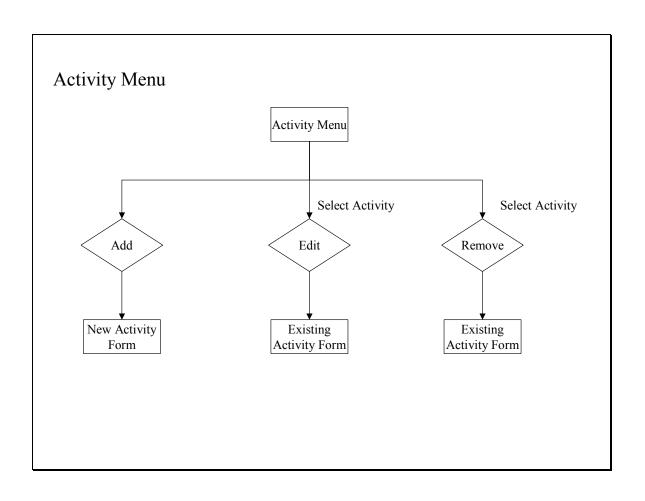
**Section 2: Architectural Design Specification** 

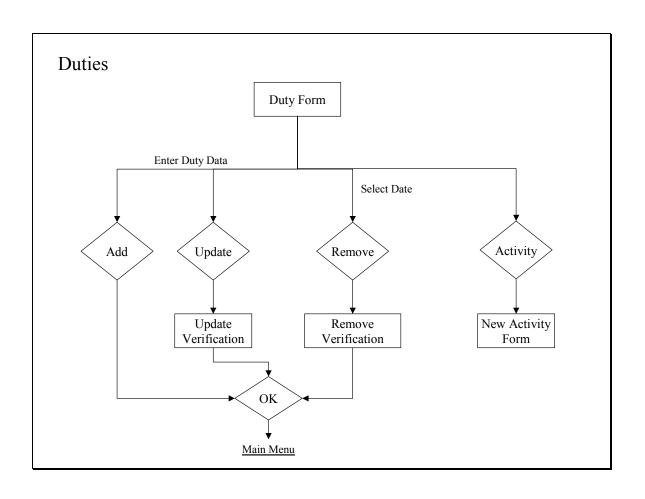
# **Structure Diagrams**

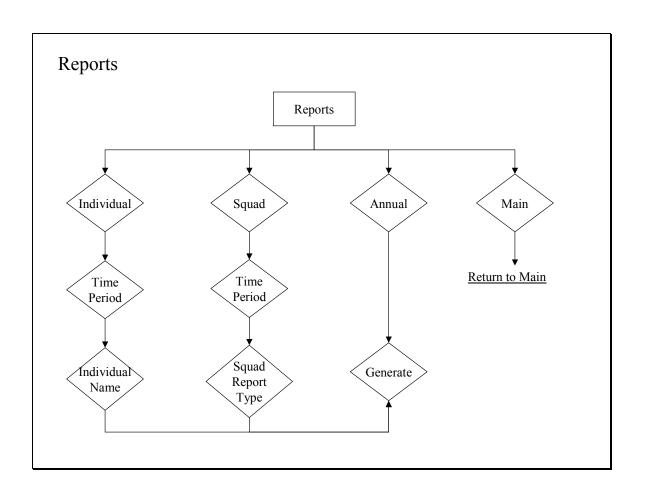


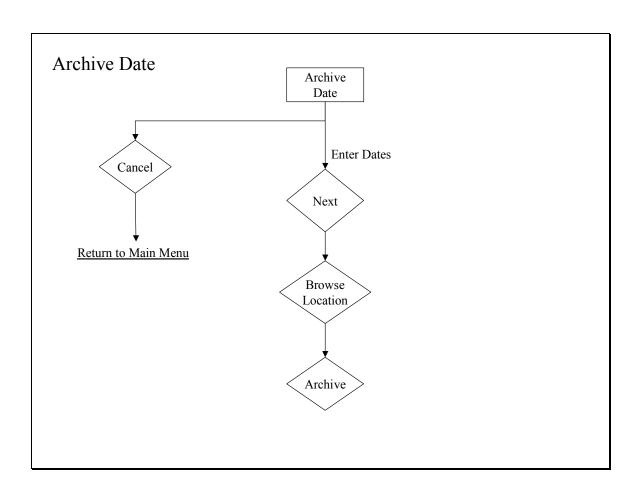


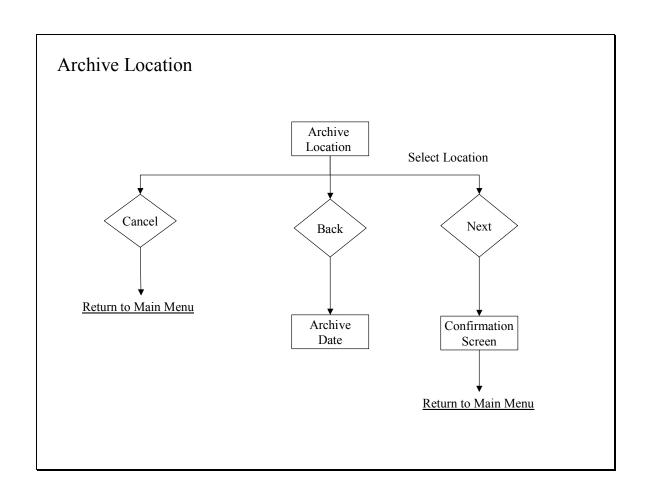












# **Parameter Specifications**

**Members Table**: This table will store all of the personal information for each member's profile. Among the items stored will be their name, address, phone, numbers, social security number, date-of-birth, member type, member status, and whether or not they are an officer or not.

**Activity Table**: This table will store the information about each activity that is held. The information it holds will be one of the six types of activities, the title of the activity, the location and date of the activity.

**Attends Table**: This table is used to link each member to the activities that they attend. It can also be used to generate a list of members who attended an activity.

**Additional Dates Table**: This table is used to store additional dates and durations of an activity that already exists.

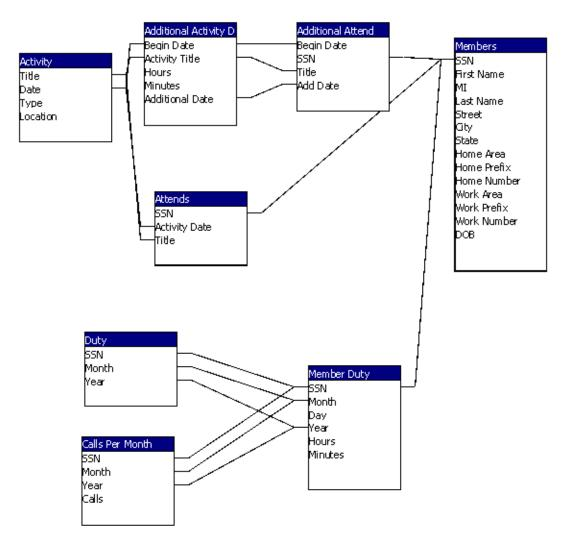
**Additional Attend Table**: This table is used to link each member to the additional activity dates that they attended.

**Duty Table**: This table is used to link each member to their tour-of-duty information along with the calls they attend per month.

**Member Duty Table**: This table is used to store the tour-of-duty information for each member. This information is the dates and duration of their duty.

**Calls per Month**: This table is used to store the number of calls a member responds to on a monthly basis.

# **Logical Data Structures**



#### **Functional Descriptions**

- Allow for a user to track the activities and tours of duty, in which EMS members have participated in throughout the course of a year.
- The system must have an authentication process that secures the software from entry by unauthorized users.
- The system must allow the user to add, remove, edit or view a specific members' personal information.
- The activity log includes one of the six predefined activities, the location of the activity, the date on which the activity occurred, and the duration of the activity.
- The duty logs consist of the dates and duration that a specific member was on duty. It will also keep track of the calls a member responded to per month.
- Allow the user to compose various reports based upon the activities and duty log information.
- Allow the user to archive the current database to a specified storage device. Also, retrieve archived data that is requested by the user to generate a report on information within that data.
- Authorized users can easily access the system.
- The response time of the system is dependant upon Microsoft Access' ability to retrieve and update information in the database, along with the amount of data to be compiled and calculated for the generation of reports.
- Screen Interface should be no smaller than 1024 x 768 pixels.

# **Section 3: Testing Requirements**

Testing of the software package can be considered one of the most important phases of the development process. Once the project has passed the design stage, it is important to thoroughly test the system in order to correct any design, development, or programming flaws that were previously overlooked. The testing provisions of this system were established during the requirement specification portion of development, and will be further elaborated upon in the next phase of the project, the Detailed Design.

# **Requirements Inventory**

**Requirement**: The SAP system must provide an authentication process to secure the system from unwanted users.

*Test*: FNA will test this requirement through entry of both valid and invalid information into the logon screen.

**Requirement:** The system must allow the user to add, remove, edit, or view, a specific members' personal information.

*Test*: FNA will test this requirement by creating a set of sample data and running it through all of the steps of the system.

**Requirement:** System should allow the user to archive the current database to a specified storage device.

**Test:** FNA will test this requirement by archiving test data onto various disk drives.

**Requirement:** Upon request, the system should be able to retrieve data that is archived on a specified storage device, in order to generate reports.

*Test:* FNA will test this requirement by retrieving the archived test data and then generating all possible reports for that data set.

**Requirement:** System should allow the user to compose reports based upon the various activities and duty log information.

*Test:* Sample data will be inputted into the system, and generated reports will be compared with expected results.

**Requirement:** The activity logs must include the six predefined activities, the location of the activity, the date on which the activity occurred, the duration of the activity, the title of the activity, and any comments the user would like to associate with the activity. **Test:** FNA will test this requirement through viewing the fields of the activity form upon completion.

**Requirement:** The duty logs must consist of the dates and durations that a specific member was on duty for. Along with, keeping track of the calls a member responded to per month

*Test:* FNA will test this requirement through viewing the fields of the duty form upon completion.

**Requirement:** The system should be able to calculate points towards retirement benefits based on the calculation guidelines specified by the NYS Comptroller.

*Test:* Sample data will be inputted into the system, and generated reports will be compared with expected results.

**Requirement:** The system should be able to generate reports in the following fields: detailed/summarized individual report, detailed/summarized squad report, and an annual reports for submission to the NYS Comptroller

**Test:** Sample data will be inputted into the system, and generated reports will be compared with expected results.

### **Design Inventory**

**Design Goal**: The system should be user-friendly.

*Test:* FNA will test this design goal through the use of specified test users.

**Design Goal:** The system should allow quick and easy data entry.

**Test:** FNA will test this design goal through external consulting.

**Design Goal:** The system will support multiple menus, created to broaden the user-friendly aspects of the software.

*Test:* FNA will test this design goal through critique from various potential users of the system.

# **Testing Plan**

Test One: This procedure verifies the log-in function of the software. It tests the authentication process to make sure that the user enters a valid password along with their initials.

Procedure	Measure	Pass/Fail	
		(Rec. Number)	
Enter BR into user name and wrong pass	Error is received, not a	Р	F
into password and click 'OK'.	valid password.		-
2. Enter BR into user name, enter test_pass for	System logs you on.	P	F
the password			

Test Two: This procedure tests the ability to add a new member to the database accurately.

Procedure	Measure	Pass (Re Num	ec.
1. Log-in as BRock.			
2. From the main menu, select Members.	Members Menu appears.	P	F
3. Select Add from the Members Menu.	Member information form appears.	P	F
4. Enter Jillian for first name, Vaughn for last name. Enter 490 Boston Post Rd for the address. Enter Loudonville for the city, NY for State and 12211 for the zip code. Enter the DOB as 7/6/1981. Select associative	Verify that the age was calculated correctly	P	F
member for type and active as status along with dates for both. Enter BR for initials. Leave SSN blank. Click 'OK'.	Error received. Must enter SSN.	P	F
5. Enter 046722468 for SSN and change Member status to be blank. Click 'OK'.	Error Received. Must enter Member Status	P	F
6. Select active for Member Status and change Member Type to be blank. Click 'OK'.	Error Received. Must enter Member Type.	P	F
7. Select associative member for Member Type and change the address field to be blank. Click 'OK'.	Error Received. Must enter address	Р	F
8. Refill the address fields and leave the first name blank. Click 'OK'.	Error Received. Must enter first name.	P	F
9. Refill Jillian for the first name and delete the last name. Click 'OK'.	Error Received. Must enter a last name	P	F
10. Enter Vaughn for the last name. Enter Work Phone as 518-782-5510 and home phone as 518-782-5565. Click 'OK'.	No errors received, verify that all data is stored in correct fields in database.	P	F

Test Three: This procedure tests the ability to view a member's information.

Procedure	Measure	Pass/Fail (Rec. Number)	
1. Log-in			
2. From the main menu, select Members.	Members Menu appears.	P F	
3. Select View from the Members Menu.	A list of all the members appears	P F	
4. Select a member's name from the list and click 'OK.'	The member's information is displayed.	P F	
5. Verify that the information displayed is what is entered in the database.	All information in the database matches the displayed information.	P F	

Test Four: This procedure tests the ability to edit a member's information to the database accurately.

Procedure	Measure	Pass/Fail (Rec. Number)
1. Log-in.		
2. From the main menu, select Members.	Members Menu appears.	P F
3. Select Edit from the Members Menu.	A list of all the members appears	P F
4. Select a name from the list and click 'OK.'	All the previously entered information are displayed in a form	P F
5. Change the first name and click 'OK'	Return to the member menu.	P F
6. Select View from the Member Menu and select the member name.	Member information is displayed. Verify that the change from #5 is being displayed	P F
7. Repeat steps 5-6 with all fields.		P F

Test Five: This procedure tests the ability to remove a member and all their information from the database.

Procedure	Measure	(F	s/Fail Rec. nber)
1. Log-in.			
2. From the main menu, select Members.	Members Menu appears.	P	F
3. Select Remove from the Members Menu.	A list of all the members appears	P	F
4. Select a name from the list and click 'OK.'	Information for that member is displayed.	P	F
5. Click 'Remove.'	A warning screen is displayed asking the user if they are sure they want to delete a member.	P	F
6. Click 'Ok'.	Verify that the information in the database has been deleted.	P	F

Test Six: This procedure tests the ability to add new activity information accurately.

Procedure	Measure	Pass/Fail (Rec. Number)	
1. Log-in.			
2. Click the Activity button on the Main			
Menu.			
3. Click the Add button.	An activity form will	P F	
	appear.		
4. Select Fundraiser as the activity type.	Fundraiser appears as the	P F	
	selected activity type.		
5. Click 'OK.'	Error. Must enter more	P F	
	information.		
6. Enter Barbeque as the activity title			
7. Click 'OK.'	Error. Must enter more	P F	
	information.		
8. Enter the location of the activity			
9. Click 'OK.'	Error. Must enter more	P F	
	information.		

10. Make sure Single date is selected and enter 7/06/02 for the date. Set the duration to 2 hours and 30 minutes.			
11. Click 'OK'.	Error. Must enter attendees.	P	F
12. Click Select All	Members Alexandra Susen, Jillian Vaughn, Sarah Levasseur, Elizabeth Virga and Meg McElroy should be highlighted.	P	F
13. Click Clear All	No members should be highlighted.	P	F
14. Click All Active	Members Alexandra Susen, Jillian Vaughn and Elizabeth Virga should be highlighted	P	F
15. Click Clear All	No members should be highlighted.	P	F
16. Click on the names Sarah Levasseur, Jillian Vaughn and Meg McElroy.	Sarah Levasseur, Jillian Vaughn and Meg McElroy should be highlighted.	P	F
17. Click view attendees.	Sarah Levasseur, Jillian Vaughn and Meg McElroy should be highlighted.	P	F
18. Enter in Comments, "Testing comments".			
19. Click 'Ok.'	Return to Activity main page; verify in database that all info is in correct fields.	P	F

Test Seven: This procedure tests the ability to remove an activity from the database.

Procedure	Measure	Pass/Fail (Rec. Number)
1. Log-in.		
2. Click the Activity button on the Main Menu.		
3. Select the Month and Year.	The activities for that month are displayed.	P F
4. Click the Remove button.	A list of all the activities is displayed.	P F
5. Select the Activity to be removed and click 'OK.'	The information for that activity is displayed.	P F
6. Click Remove.	A warning is displayed.	P F
8. Click 'OK.'	Verify that the activity has been deleted.	P F

Test Eight: This procedure tests the ability to edit activity information.

Procedure	Measure	Pass/Fail (Rec. Number)	
1. Log-in.			
2. Click the Activity button on the Main Menu.			
3. Select the Month and Year.	Activities occurring in that particular month/year are displayed.	P F	
4. Click an activity.	All the entered information for the activity is displayed.	P F	
5. Click the Edit button.	An list of activities is displayed	P F	
6. Edit the activity title and click 'OK'.			
7. Verify in the database that the change has been stored accurately.	The change is stored in the database accurately.	P F	
8. Repeat steps 5 and 6 for all fields.	The changes are stored in the database accurately.	P F	

Test Nine: This procedure tests the ability to generate a report.

Procedure	Measure	Pass/Fail (Rec.	
		Number)	
1. Log-in.			
2. Click the Reports button on the Main Menu.	Create Report Screen comes up	P F	
3. Click the 'individual' check box	Time period and Individual selection area are enabled.		
4. Select 'Year to Date'.			
5. Select member, Elizabeth Virga.	Elizabeth Virga is highlighted	P F	
6. Click Generate.	A year to date report is displayed for Elizabeth Virga.	P F	
	Verify that all information is correct.	P F	
7. Return to the Create Report screen.	information is correct.		
8. Select the Individual checkbox again.			
9. Select 'Prior Year' for the time period and select the year 2001.			
10. Select Elizabeth Virga for the member.			
11. Click Generate.	Report for Elizabeth Virga for 2001 should be displayed Verify that the data is correct.	P F	
12. Return to the Create Report screen.			
13. Select the Squad checkbox.	The time period and squad report sections are enabled.	P F	
14. Select Year-to-Date			
15. Select All Members in the Squad Report Section and click Generate.	Report for members Alexandra Susen, Jillian Vaughn, Sarah Levasseur, Elizabeth Virga and Meg McElroy should be displayed Verify that the data is correct.	P F	
16. Return to the Create Report screen.			
17. Select the Squad checkbox.			

18. Select Prior Year and select the year 2001.			
19. Select All Members in the Squad Report Section and click Generate.	Report for members Alexandra Susen, Jillian Vaughn, Sarah Levasseur, Elizabeth Virga and Meg McElroy for the year 2001 should be displayed Verify that the data is correct.	P	F
20. Return to the Create Report screen.			
21. Select the Squad checkbox.			
22. Select Year-to-Date			
23. Select All Active Members and click Generate.	Year to date information for members Alexandra Susen, Jillian Vaughn and Elizabeth Virga should be displayed. Verify that all information is correct.	P	F
24. Return to the Create Report screen.			
25. Select the Squad checkbox.			
26. Select Year to Date.			
27. Select All Members who Earned Retirement Credits and select Generate.	Any members who have earned credit should be displayed verify that this information is correct.	P	F
28. Return to the Create Report screen.			
29. Select the Squad checkbox.			
30. Select Prior Year and select the year 2001.			
31. Select All Members who Earned Retirement Credits and select Generate.	Any members who have earned credit should be displayed verify that this information is correct.	P	F
32. Return to the Create Report screen.	The community 11 - 11 - 11 - 11 - 11 - 11 - 11 - 11	D	T:
33. Select Comptroller's Annual Report; Select the year and Click Generate.	The comptroller's report is displayed. Verify that all the information is correct and in the right format.	P	F

Test Ten: This procedure tests the ability to enter a tour-of-duty.

Procedure	Measure	Pass/Fail (Rec. Number)	
1. Log-in.		1 (01110 01)	
2. From the main menu, select Duties	Duties Menu appears.	P F	
3. Highlight Jillian Vaughn from the Name pull-down menu	Member name is selected	P F	
4. Highlight March from Month Menu	March should be selected	P F	
5. Highlight 2001 from the Year Menu	2001 should be selected from year	P F	ı
	The correct number of calls per month should appear in the 'Calls per month' box	P F	
	The dates and durations of the duties for the selected month, year and member should appear in the right columns	P F	
6. Highlight 31 from the Day pull-down menu under Duty Entry	The number 31 should be selected	P F	
7. Highlight February from the Month pull-down menu	February should be selected	P F	ı
	Duties should change for the month of February	P F	1
	Day under Duty Entry should not be 31	P F	1
	Maximum day selectable should be 28	P F	
	Calls per month should change for February	P F	1
8. Highlight 1996 under Year	1996 should be selected	P F	
9. Highlight number 29 from the Day pull-down under Duty Entry	29 should be selected	P F	1
10. Type 3 in the hrs. box and 30 in the mins. Box, and click the Add button	Correct Date and Duration should appear on the right	P F	ı
11. Change mins. to 70	Correct Date and '4 hrs. 10 mins. should appear on the right	P F	I

12. Select February 29, and 4hrs 10 mins from	Date and time should	P	F
the right side, and click remove	disappear from the list		
13. Erase Initials and click update	Should give error: Initials required	P	F
14. Enter initials and click update	Confirmation should be given	P	F
15. Click Activity	Should return to Activity Menu	P	F

Test Eleven: This procedure tests the ability to archive the database.

Procedure	Measure	Pass/Fail (Rec. Number)
1. Log-in.		
2. From the main menu, select Archive	Archiving Menu appears.	P F
3. Click Browse and select a non-write CD-ROM drive and click OK	Error is reported	P F
4. Highlight C:\ and click OK	Confirmation should be sent, and archiving should take place	P F

## **Section IV: Detailed Design Specification**

# Subprogram interface specifications and pseudo-code for each routine

```
GetActivity Breakdown (Activity Selection)
Give variable names for each field
Process which/what activity is being given
Declare all Calc variables
Calculatepoints(calcVariables)
Return activity to database
Calculatepoints (calcuarables, duration)
Calculate points using calc variables + duration
Return points to database
Selectform (Req-Arch-info, reportquery)
Process which report/request
Return display report
DisplayReport (CalculationResults, queryResults, Archivedata, displayreport,)
Process report type
Calculaterep(dataforcalculations)
Query info from DB
Display info to user
Calculatingforreports(all variables for member/squad)
Take all data use formulas
Return result
}
```

```
SelectDataSource(Displayreport)
Retrieve info from DB
Save to source user selects
Compilereport(Calc-results, report-data)
Merge calculated data with report data
Return report to user
Separatedata(Query-results, Archive-Data)
Take query-results send to Compilereport
Send all data for calculations to calc reports
SeperateData(dataforcalc)
send position to calculate position
send number responses to calculate response
send hours to calculate sleep/standby
Calculateposition(elected or appointed position)
Process which position
Send position-points to return results
calculateResponse (numberresponses)
send responsePoints to Return Results
Calculate Sleep/Stand-by( sleep/stand-by hours)
calculate the points for hours
send sleep stand-by points to return results
returnResults(Positionpoints, Responsepoints, sleep/standbypoints)
compile all points to one variable
send sum of all points to Calculation Results
```

```
Add Activity:
ChooseLocation (Location-Selection)
  Send (Location) to database interface
Database Interface (Location)
 Send (Activity-Update) to Database
 Return Update-Confirmation
EnterTitle (Title)
 Send Title to database interface
Database Interface (Title)
 Send (Activity-Update) to Database
 Return Update-Confirmation
SelectActivity (Selected-Activity)
 Send Activity to database interface
Database Interface (Selected-Activity)
 Send (Activity-Update) to Database
 Return Update-Confirmation
EnterDateandDuration (Entered-Date-and-Duration)
 Send Duration to database interface
```

```
Database Interface (Duration)
 Send (Activity-Update) to Database
 Return Update-Confirmation
SelectMembers (Member-Selection)
  Send Member-Data to database interface
Database Interface (Location)
 Send (Activity-Update) to Database
 Return Update-Confirmation
ChooseLocation ()
 call database interface ( )
 send Location to screen interface
EnterTitle ( )
 call database interface ( )
 send Selected-Title to the screen interface
SelectActivity ( )
 call database interface ( )
 send Activities to the screen interface
EnterDateandDuration ( )
 call database interface ( )
 send Date-and-Duration to the screen interface
SelectMembers ( )
 call database interface ( )
 send Member-Display to the screen interface
```

150

```
Database Interface ( )
 Calls Database for required information
 Returns Information to Module
Remove Activity:
SelectActivity (Selected-Activity)
 Send Activity to database interface
Database Interface (Activity)
 Sends Activity to Database
 Returns Update-Confirmation
Manage Profiles:
Add Member:
Add/Edit (Member-Data)
  Send Query-Data to Relay Info (Query-Data)
Database Interface ( Request-Data )
  Send Request-Data to Database
  Return Data
Edit Member:
Add/Edit (Member-Data)
  Send Query-Data to Relay Info
RelayInfo (Query-Data)
   Send Request Data to Database Interface
```

```
Database Interface (Request-Data)
 Send Request-Data to Database
 Return Data
View Member:
Relay Info ( )
 call Database Interface ()
Database Interface ( )
       Request Data from Database
       Send Return-Data to Relay Info
Relay Info (Return-Data)
  Send Return-Data to Screen Interface
Remove Member:
Remove (Remove-Request)
  Send Query-Members to RelayInfo
RelayInfo (Query-Members)
 Send Request-Data to Database Interface
Database Interface (Updated-Profile-Data)
 Send Update-Profile-Data to Database
 Return Update-Confirmation
```

#### **Documentation Prologue**

Each function will have a header in the format shown below. This will tell what the function name is, the company that created it, the date the function was created, the original programmer of the function, and a brief description of what the function is supposed to accomplish. There will also be modification log to keep track of when the function was modified and who modified it.

Function Name: Sample\_FunctionCompany Info: FNA Technologies

' File created: 2/26/03

' Programmer: Courtney Murphy

' Description: The purpose of this file is to provide a sample of

the documentation style for this project.

۲

- ' Modification Log:
- ' Programmer:
- ' Begin Date:
- ' End Date:
- ' Description:

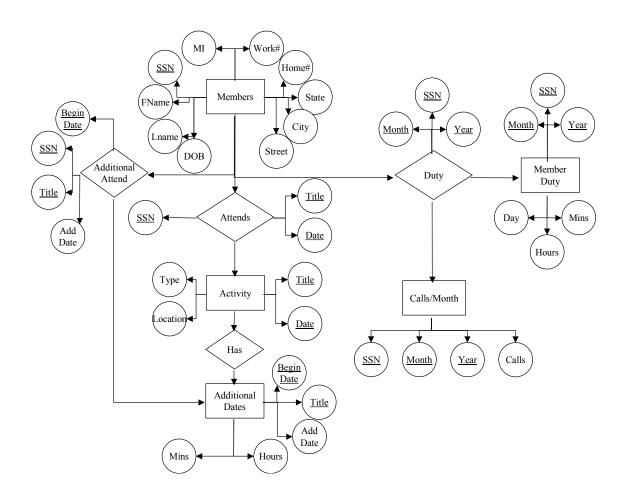
\*

The following table lists the object naming conventions and includes an example of each.

Object	Prefix	Example
Combo box	cbo	cboEnglish
Check box	chk	chkReadOnly
Command button	cmd	cmdCancel
Common dialog	dlg	dlgOpen
Data	dat	datBiblio
Data-bound combo box	dbc	dbcEnglish
Data-bound list box	dbl	dblPolicyCode
Directory list box	dir	dirSource
Drive list box	drv	drvTarget
File list box	fil	filSource
Frame	fra	fraLanguage
Form	frm	frmPrintForm
Horizontal scroll bar	hsb	hsbVolume
Image	img	imgEmptyBarrel
Label	lbl	lblInstructions
Line	lin	linUnderline
List box	lst	lstPeripherals
Menu	mnu	mnuFileOpen
OLE	ole	oleObject1
Option button	opt	optFrench
Picture box	pic	picSmokeCloud

shp	shpWireScreen
txt	txtGenName
tmr	tmrRunAnnimation
vsb	vsbTemperature
	txt tmr

# **Physical Data Structures**



# **Packaging Specifications**

The software will come packaged with a simple step-by-step instruction booklet, which will be written in very basic terms making the installation simple for anyone at almost any level of computer skill. After inserting the packaged CD-ROM, the user will be forced to make very few decisions, because there is no need for a custom installation since the program only has one set configuration. The only option that a user will need to select is where the program will be installed to, and a default location will be selected. The packaging will also contain a more in depth trouble shooting guide that will help the user by providing step-by-step instructions on any given task.

## Glossary

<u>Microsoft Visual Basic 6.0</u>: A development tool used to easily create applications that work in a Windows environment.

<u>Pixels:</u> Short for picture element. A pixel is the smallest logical unit of visual information that can be used to build an image. Pixels are the little squares that can be seen when a graphics image is enlarged.

<u>SAP:</u> (Service Awards Program) Software package that tracks credits towards benefits for volunteer EMS members.

<u>SQL</u>: (Structured Query Language) a language used to create, maintain, and query relational databases. SQL uses regular English words for many of its commands, which makes it easy to use. It is often embedded within other programming languages.

<u>Windows:</u> A Microsoft product that provides a platform on which to run software and interact with peripheral hardware on personal computers.